# **PERPETUAL CREDIT INCOME** TRUST



ARSN 626 053 496

**ANNUAL FINANCIAL REPORT** 30 JUNE 2021

#### Perpetual Credit Income Trust Appendix 4E For the year ended 30 June 2021

#### Details of reporting period

This annual financial report is for the year ended 30 June 2021. The previous corresponding year ended was 30 June 2020.

The Directors of Perpetual Trust Services Limited, the Responsible Entity of the Perpetual Credit Income Trust (the Trust) announce the audited results of the Trust for the year ended 30 June 2021 as follows:

#### Results for announcement to the market

Extracted from 30 June 2021 annual financial report.

	30 June 2021 \$'000	30 June 2020 \$'000	Increase/(c \$'000	lecrease) %
Revenue from ordinary activities	38,927	<u></u>	+	667.49
Profit/(loss)	34,659	643	34,016	5,290.20
Total comprehensive income/(loss)	34,659	643	34,016	5,290.20

#### **Details of distributions**

The distributions for the year ended 30 June 2021 were \$14,541,413 (3.6318 cents per ordinary unit). The Responsible Entity aims to make distributions each month. For such distributions, the record date is generally the last ASX trading day of each month.

Subsequent to year end, on 26 July 2021, the Directors declared a distribution of 0.3165 cents per ordinary unit which amounted to \$1,267,438 and was paid on 9 August 2021.

#### Details of distribution reinvestment plan

The Responsible Entity has established a Distribution Reinvestment Plan (DRP) under which units are issued at the net asset value of a unit, determined in accordance with the Trust's Constitution, on the record date. The last day for electing into the DRP in respect of a distribution is 5.00pm (Sydney time) on the first business day after the record date.

#### **Net Tangible Assets**

	30 June 2021	30 June 2020
Total Net Tangible Assets attributable to unitholders (\$'000)	445,475	425,186
Units on issue ('000)	400,489	400,334
Net Tangible Assets attributable to unitholders per unit (\$)	1.112	1.062

#### Control gained or lost over entities during the year

There was no gain or loss of control of entities during the year.

#### Details of associates and joint venture entities

The Trust did not have any interest in associates and joint venture entities during the year.

#### Independent audit report

This report is based on the annual financial report which has been audited by the Trust's auditor, KPMG.

Additional disclosure requirements can be found in the notes to the Trust's annual financial report for the year ended 30 June 2021.

# CONTENTS

Directors' report	2
Investment manager's report	6
Corporate governance statement	10
Lead auditor's independence declaration	18
Statement of comprehensive income	19
Balance sheet	20
Statement of changes in equity	21
Statement of cash flows	22
Notes to the financial statements	23
Directors' declaration	47
Independent auditor's report to the unitholders	48
ASX additional information	52

# DIRECTORS' REPORT

Perpetual Trust Services Limited (ACN 000 142 049, AFSL 236 648) is the Responsible Entity of Perpetual Credit Income Trust (the Trust). The Directors of the Responsible Entity (the Directors) present their report together with the annual financial report of the Trust for the year ended 30 June 2021 and the auditor's report thereon.

#### **Principal activities**

The Trust is a registered managed investment scheme domiciled in Australia.

The Trust was constituted on 9 May 2018, registered with the Australian Securities and Investments Commission on 22 May 2018, commenced operations on 8 May 2019 and its units commenced trading on the Australian Securities Exchange (ASX: PCI) on 14 May 2019.

The investment objective of the Trust is to provide investors with monthly income by investing in a diversified pool of credit and fixed income assets in accordance with the Product Disclosure Statement and the provisions of the Trust's Constitution.

The Investment Manager of the Trust is Perpetual Investment Management Limited (AFSL 234 426) (Investment Manager).

The Trust did not have any employees during the year.

There were no significant changes in the nature of the Trust's activities during the year.

#### Directors

The Directors of Perpetual Trust Services Limited during the year and up to the date of this report are shown below. The Directors were in office for this entire year except where stated otherwise.

Name	Date of appointment/resignation
Glenn Foster	Resigned as Director on 23 October 2020
	Appointed as Non-Executive Director on 1 February 2021
Richard McCarthy	
Simone Mosse	
Vicki Riggio	
Phillip Blackmore	Alternate Director for Vicki Riggio

#### Units on issue

Units on issue in the Trust at the end of the year are set out below:

	30 June 2021 Units '000	30 June 2020 Units '000
Units on issue	400,489	400,334

# **Directors' report (continued)**

#### Review and results of operations

During the year, the Trust invested in accordance with the investment objective and guidelines as set out in the governing documents of the Trust and in accordance with the provisions of the Trust's Constitution.

The performance of the Trust, as represented by the results of its operations, was as follows:

	30 June 2021	30 June 2020
Profit/(loss) (\$'000)	34,659	643
Distributions paid and payable (\$'000) Distributions (cents per unit)	<u> </u>	<u> </u>

As at 30 June 2021, the Trust's Net Tangible Assets (NTA) were \$1.112 per unit. This represents an increase of 4.71% compared to the NTA of \$1.062 per unit as at 30 June 2020. The increase in the NTA during the year was predominantly attributable to the tightening of credit spreads following the market recovery and the advent of coronavirus (COVID-19) vaccines. The Trust paid distributions of 3.63 cents per unit during the year.

The Investment Manager continues to follow a robust, active and risk-aware approach to invest across a broad range of credit and fixed income assets. This involves market screening of the credit environment and research which aims to screen out issuers with poor credit quality or susceptibility to downside shock.

Where applicable, the volatility in global and local capital markets resulting from the COVID-19 pandemic continues to be reflected in the valuation of the Trust's investment portfolio and its financial results for the year ended 30 June 2021.

Further information on the operating and financial performance of the Trust is contained in the Investment Manager's Report.

#### Units in the Trust

The movement in units on issue in the Trust during the year is disclosed in note 7 to the financial statements.

The value of the Trust's assets and liabilities is disclosed on the balance sheet and derived using the basis set out in note 2 to the financial statements.

#### Significant changes in state of affairs

The Directors continue to assess the potential financial and other impacts of the COVID-19 outbreak to the Trust. The current high-level of uncertainty regarding the severity and length of COVID-19 on investment markets has impacted investment outcomes and increased volatility in investment performance during the period.

At the date of signing, the future impacts of COVID-19 on global and domestic economies and investment market indices, and their resulting impact on the Trust are uncertain. The Directors and management will continue to monitor this situation.

On 1 February 2021, Glenn Foster was appointed as a Non-Executive Director.

In the opinion of the Directors, there were no other significant changes in the state of affairs of the Trust during the financial year.

# **Directors' report (continued)**

#### Likely developments and expected results of operations

The Trust will continue to be managed in accordance with its investment objectives and guidelines as set out in the governing documents of the Trust and in accordance with the provisions of the Trust's Constitution.

The results of the Trust's operations will be affected by a number of factors, including the performance of investment markets in which the Trust invests. Investment performance is not guaranteed and future returns may differ from past returns. As investment conditions change over time, past returns should not be used to predict future returns.

#### Matters subsequent to the end of the financial year

On 26 July 2021, the Directors declared a distribution of 0.3165 cents per ordinary unit which amounted to \$1,267,438 and was paid on 9 August 2021.

No other matter or circumstance has arisen since 30 June 2021 that has significantly affected, or may significantly affect:

- (i) the operations of the Trust in future financial years; or
- (ii) the results of those operations in future financial years; or
- (iii) the state of affairs of the Trust in future financial years.

#### **Environmental regulation**

The operations of the Trust are not subject to any particular or significant environmental regulations under Commonwealth, or of a State or Territory.

#### Fees paid to and interests held in the Trust by the Responsible Entity or its related parties

Fees paid to the Responsible Entity and its related parties out of Trust property during the year are disclosed in note 14 to the financial statements.

No fees were paid out of Trust property to the Directors of the Responsible Entity during the year.

The number of units in the Trust held by the Responsible Entity or its related parties as at the end of the financial year are disclosed in note 14 to the financial statements.

#### Indemnification and insurance of officers and auditors

No insurance premiums are paid for out of the assets of the Trust in regards to insurance cover provided to either the officers of Perpetual Trust Services Limited or the auditor of the Trust. So long as the officers of Perpetual Trust Services Limited act in accordance with the Trust's Constitution and the law, the officers remain indemnified out of the assets of the Trust against losses incurred while acting on behalf of the Trust. The auditor of the Trust is in no way indemnified out of the assets of the Trust.

#### Rounding of amounts to the nearest thousand dollars

The Trust is an entity of a kind referred to in *ASIC Corporations (Rounding in Financial/Directors' Reports) Instrument 2016/191* issued by the Australian Securities and Investments Commission (ASIC) relating to the "rounding off" of amounts in the Directors' report. Amounts in the Directors' report and financial report have been rounded to the nearest thousand dollars in accordance with that ASIC Corporations Instrument, unless otherwise indicated.

# **Directors' report (continued)**

## Lead auditor's independence declaration

A copy of the lead auditor's independence declaration as required under section 307C of the *Corporations Act* 2001 is set out on page 18.

This report is made in accordance with a resolution of the Directors of Perpetual Trust Services Limited.

Director

Sydney 24 August 2021

# INVESTMENT MANAGER'S REPORT

Dear Investors,

Perpetual Investment Management Limited ('Perpetual', 'we') are pleased to present the Annual Financial Report for the Perpetual Credit Income Trust (the "Trust").

During the financial year to 30 June 2021 (FY21), the Trust has continued to deliver its investment objective of providing investors with monthly income by investing in a diversified pool of credit and fixed income assets. The Trust has paid monthly distributions since inception, which are in line with the target return of the Reserve Bank of Australia (RBA) Cash Rate plus 3.25% p.a. (net of fees) through the economic cycle<sup>1</sup>. For FY21, 3.63 cents per unit<sup>2</sup> has been paid to investors, which equates to an annual distribution return of 3.5%<sup>3</sup>.

## INVESTMENT PHILOSOPHY AND PROCESS

At Perpetual, we believe the key to investing in credit and fixed income assets is constructing, and actively managing, a well-diversified portfolio of quality assets.

The Portfolio Managers for the Trust, Michael Korber, Managing Director, Credit and Fixed Income, and Anne Moal, Head of Corporate High Yield and Portfolio Manager for the Perpetual Loan Fund, together have over 60 years' experience. They have invested through many market cycles and are supported by the broader Perpetual Credit and Fixed Income team. The team follows a robust, active and risk-aware approach to investing in credit and fixed income assets. This involves top-down market screening of the credit environment and extensive bottom-up fundamental research to develop a list of approved issuers. This research seeks to screen out issuers with poor credit quality or susceptibility to downside shock.

The formal credit review process involves consideration of where the asset sits in the capital structure and in-depth financial analysis and modelling. We look for companies that have a good balance sheet and predictable cash flows, who hold a competitive market position and have a quality management team. For unrated or sub-investment grade assets, we undertake a more extensive due diligence process, which includes a number of meetings with arrangers and borrowers. We will not invest unless we have high conviction.

Our investment process aims to find the most attractive segments of the market and ensure adequate compensation is provided for investments. We actively manage risk via our thorough investment process and by diversifying the portfolio across industry sectors, maturities and credit rating bands.

- 1 This is a target only and may not be achieved.
- 2 Rounded to two decimal places.
- 3 Distribution return has been calculated based on the PCI investment portfolio return less the growth of NTA. Past performance is not indicative of future performance.

## **PORTFOLIO COMPOSITION**

The Trust's investment strategy is to hold a diversified and activelymanaged portfolio of credit and fixed income assets. The strategy allows for a combination of domestic and global credit, floating and fixed income assets.

As at 30 June 2021, PCI's portfolio had 119 holdings across 90 issuers<sup>4</sup>. Investments include corporate bonds, floating rate notes, securitised assets and private debt (for example, corporate loans).

While the investment universe for the Trust is relatively broad and includes the ability to invest in assets of foreign issuers, the focus is on Australian issuers. The Trust can hold a maximum of 30% of the portfolio in assets denominated in foreign currencies. As at 30 June 2021, 86.1% of assets were denominated in Australian dollars and 89.7% of assets were issued by entities domiciled in Australia. This includes Australian corporations, banks, property trusts, asset backed securities (ABS) and infrastructure groups. We believe our local presence and ability to meet borrowers and their management team provides an advantage in assessing opportunities and managing credit risk for the portfolio.

As at 30 June 2021, 48.55% of the portfolio was invested in investment grade assets, and 3.77% allocated to cash. Investment grade assets are those where the issuer is in the rating bands BBB to AAA, as rated by an independent agency. The Trust can also invest up to 70% of the portfolio in unrated or sub-investment grade assets. We believe that unrated or sub-investment grade assets provide a point of differentiation for the Trust's investment strategy as they typically pay higher coupons when compared to investment grade assets. While inherently riskier, by undertaking in-depth and enhanced due diligence in this asset class, we are able to critically assess the strength of a borrower and their capacity for repayments, mitigating the potential downside while generating a valuable source of income.

As at 30 June 2021, 47.68% of the portfolio was invested in sub-investment grade or unrated assets<sup>5</sup>. Investments in sub-investment grade and unrated corporate bonds and loans will generally be focused on senior positions in the capital structure, which means they are given higher priority in the event an issuer or company is wound-up or liquidated.

## MARKET OVERVIEW

FY21 saw a sustained rally in credit spreads driven by promising economic and public health developments alongside an extraordinary level of fiscal and monetary support.

Over the second half of the year, the economic recovery from the COVID-19 pandemic gained strong momentum. Fuelling the remarkable growth story were the expansionary policy positions of governments and central banks, which kept markets awash with liquidity. Governments continued to pump fiscal stimulus into their economies to close the output gap.

- 4 Number of holdings and number of issuers reported on a full look through basis (excluding derivatives).
- 5 A sub-investment grade asset has a rating below BBB-/Baa3 and includes unrated assets.



In the meantime, valuations have been supported throughout by extraordinary monetary policy conditions. Global interest rates were at or near zero throughout the year. Central bank balance sheets have also increased at an unprecedented rate, led by the Federal Reserve's aggressive quantitative easing program. In Australia, the RBA has pursued its own unconventional monetary policy agenda with quantitative easing, yield curve control and the Term Funding Facility providing more liquidity to markets.

Persistent low yields and rapid economic growth have reintroduced inflation risk. In February, long term yields rose dramatically on inflation fears; while PCI's portfolio is shielded through exposure to floating rate credit, this typically impacts fixed income portfolios, and can increase discount rates.

Credit spreads remained tight, having dropped below their pre-COVID lows during the year. In a low-yield environment, we believe the premium paid for prudently taking on credit risk is essential to building a portfolio that can generate a competitive yield. Despite full valuations, the outlook for corporate credit is positive. Market demand for Australian dollar issuance remains strong and alongside the strong economic outlook, is expected to support spreads. Credit risks have also subsided somewhat with a raft of ratings upgrades and robust earnings results over the past year. In the context of low interest rates and tight credit spreads, we believe active portfolio management is essential to defending capital and generating yield.

## **TRUST PERFORMANCE**

Over the 12 months to 30 June 2021, the Trust's portfolio returned 8.3%<sup>6</sup>, while over the same period total unitholder return was 12.8%<sup>7</sup>. Unitholder return was attributable to income generated and distributed by the Trust portfolio, capital appreciation of the Trust's assets and the contraction of discount to Net Tangible Assets (NTA).

The Trust continued to provide monthly income throughout FY21. The total distributions for the year was 3.63 cents per unit and the 30 June 2021 annual distribution return was 3.5%, which is in line with the Trust's target return<sup>8</sup> of the RBA cash rate + 3.25% (net of fees) over the economic cycle. We believe that in the current environment of extremely low and negative yielding interest rates, this represents a healthy yield for investors. The Trust remains near fully invested and we believe the portfolio is well positioned to continue to offer investors regular, competitive monthly distributions.

<sup>6</sup> Investment returns, net of management costs have been calculated on the growth of Net Tangible Assets (NTA) after taking into account all operating expenses (including management costs) and assuming reinvestment of distributions on the ex-date. Past performance is not indicative of future performance.

<sup>7</sup> Total unitholder return – ASX unit price performance with reinvestment of distributions has been calculated on the growth of the ASX unit price and assumes reinvestment of distributions on the ex-date. Past performance is not indicative of future performance.

<sup>8</sup> This is a target only and may not be achieved.

The Trust's ability to maintain its monthly distributions is attributable to the running income of its investments. The Trust's income was primarily generated by coupon payments and interest income from investments in loans. The Trust predominately collected income return from nonfinancial corporates, prime Residential Mortgage Backed Securities (RMBS), property, domestic banks and non-bank financials.

The most significant factor for Trust performance was capital appreciation as a result of tightening credit spreads. Credit spreads continued to recover from the COVID-19 related selloff in February 2020 through the year. Following the development of vaccines in November - and the accompanying improvement in economic expectations - credit spreads extended their rally, with spreads in many markets ending FY21 tighter than pre-pandemic levels. The Trust's allocation to non-financial corporates, property, domestic banks and non-bank financials were the most significant contributors to credit spread return. Throughout the first five months of the year, the allocation to non-financial corporates was increased at attractive prices as the recovery in corporate spreads lagged financial spreads. This tactical positioning benefitted the Trust as corporate spreads outperformed following the advent of COVID vaccines and the start of global reopening.

We believe that the outlook for credit remains strong and that the portfolio is well positioned to capitalise. As at 30 June 2021, the Trust was near fully invested across multiple sectors with exposure to the breadth of the capital structure and credit rating spectrum. The Trust remains weighted towards corporate credit in the BBB, high yield and non-rated spaces where we believe there are quality issuers offering healthy yields. In a persistent low-yield environment with credit spreads at very tight levels, active management based on rigorous research and due diligence is, in our view, essential. We would like to take this opportunity to thank you for your continued support and we look forward to providing you with further updates on the progress of the Trust's investments over the coming year via regular ASX announcements.

Perpetual Investment Management Limited

# CORPORATE GOVERNANCE STATEMENT

#### BACKGROUND

Perpetual Trust Services Limited ACN 000 142 049, AFS Licence No. 236648 (**"Responsible Entity**") is the responsible entity for the Perpetual Credit Income Trust (**"Trust**"), a registered managed investment scheme that is listed on the Australian Securities Exchange (**"ASX**").

The Responsible Entity is a wholly owned subsidiary of Perpetual Limited (ASX: PPT) ("**Perpetual**").

The Responsible Entity is reliant on Perpetual for access to adequate resources including directors, management, staff, functional support (such as company secretarial, responsible managers, legal, compliance, risk and finance) and financial resources. As at the date of this Corporate Governance Statement, Perpetual has at all times made such resources available to the Responsible Entity.

In operating the Trust, the Responsible Entity's overarching principle is to always act in good faith and in the best interests of the Trust's unitholders, in accordance with our fiduciary duty. The Responsible Entity's duties and obligations in relation to the Trust principally arise from: the Constitution of the Trust; the Compliance Plan for the Trust; the Corporations Act 2001 ("Act"); the ASX Listing Rules; the Responsible Entity's Australian Financial Services Licence; relevant regulatory guidance; relevant contractual arrangements; and other applicable laws and regulations.

## **CORPORATE GOVERNANCE**

At Perpetual, good corporate governance includes a genuine commitment to the ASX Corporate Governance Council Corporate Governance Principles and Recommendations 4th Edition ("**Principles**").

The directors of the Responsible Entity are committed to implementing high standards of corporate governance in operating the Trust and, to the extent applicable to registered managed investment schemes, are guided by the values and principles set out in Perpetual's Corporate Responsibility Statement and the Principles. The Responsible Entity is pleased to advise that, to the extent the Principles are applicable to registered managed investment schemes, its practices are largely consistent with the Principles.

As a leading responsible entity, the Responsible Entity operates a number of registered managed investment schemes ("**Schemes**"). The Schemes include the Trust as well as other schemes that are listed on the ASX. The Responsible Entity's approach in relation to corporate governance in operating the Trust is consistent with its approach in relation to the Schemes generally.

The Responsible Entity addresses each of the Principles that are applicable to externally managed listed entities in relation to the Schemes, including the Trust, as at the date of this Corporate Governance Statement.

# **PRINCIPLE 1**

## LAY SOLID FOUNDATIONS FOR MANAGEMENT AND OVERSIGHT

The role of the Responsible Entity's Board is generally to set objectives and goals for the operation of the Responsible Entity and the Schemes, to oversee the Responsible Entity's management, to regularly review performance and to monitor the Responsible Entity's affairs and act in the best interests of the unitholders of the Trust. The Responsible Entity's Board is accountable to the unitholders of the Trust, and is responsible for approving the Responsible Entity's overall objectives and overseeing their implementation in discharging their duties and obligations and operating the Trust.

Directors, management and staff are guided by Perpetual's Code of Conduct and Perpetual Risk Appetite Statement which is designed to assist them in making ethical business decisions.

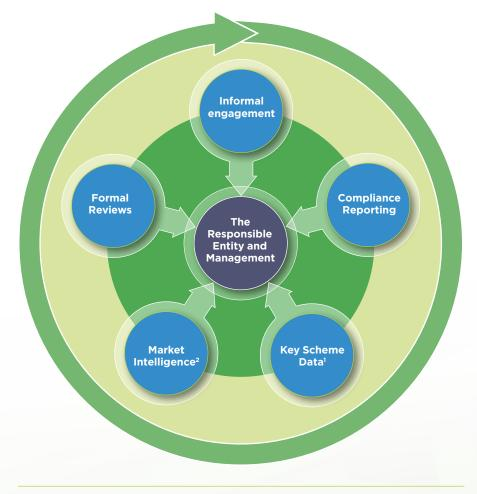
The role of the Responsible Entity's management is to manage the business of the Responsible Entity in operating the Trust. The Responsible Entity Board delegates to management all matters not reserved to the Responsible Entity's Board, including the day-to-day management of the Responsible Entity and the operation of the Trust.

The Responsible Entity appoints agents (Service Providers) to manage the key operations of the Trust which include investment management, administration, custody and other specialist services and functions as required depending on the nature of the Trust. The Responsible Entity obtains relevant services from third party service providers under outsourcing agreements. Effective processes for monitoring Service Providers are integral to the Responsible Entity's operations, given that substantial operational activities are outsourced to third parties. The Management of the Responsible Entity ensure a systematic and rigorous approach is applied with respect to monitoring the performance of outsourced Service Providers to the Trust.


The Responsible Entity views all interactions with Service Providers as a monitoring opportunity, from the informal discussions that regularly occur with Service Providers, to more formalised monitoring reviews. The outcomes of all interactions with Service Providers inform the Responsible Entity's view as to the extent to which the Service Provider is complying with their operational obligations to the Responsible Entity.

Prior to appointment, all Service Providers are subject to operational due diligence, to verify that the Service Provider can deliver the outsourced services in an efficient, effective and compliant manner. All Service Providers are assigned an initial operational risk rating.

The Responsible Entity's approach to Service Provider monitoring is outlined in the diagram below.



- 1 Includes information regarding investment performance, actual versus strategic asset allocation, liquidity where applicable and complaints, incidents and issues arising with respect to the operation of the Trust.
- 2 Information from secondary sources, including the media and analysts and rating house reports.



In addition to the continuous monitoring that occurs through day to day interactions with Service Providers in the regular course of business, all Service Providers are required to periodically report to the Responsible Entity as to the extent to which they have met their obligations. Periodically, the Service Provider's risk rating is reviewed by the stakeholders within the business, based on the outcomes of all interactions that have occurred with the Service Provider during the review period.

The Responsible Entity maintains policy, procedure and program documents that determine the nature and frequency of formal Service Provider monitoring reviews. Service Providers are typically subject to reviews every 18 months.

The Service Provider risk rating dictates any additional monitoring measures required to be put in place - for example a Service Provider assessed as 'low to medium risk' will be subject to the standard monitoring measures the Responsible Entity utilises under the Service Provider Monitoring Framework. Service Providers risk rated 'high to very high' may be subject to additional oversight measures to deal with the factors that caused the Service Providers risk rating to be high or very high. In addition, management and stakeholders utilise the risk assessment rating in determining if any action is required when considering information and the outcomes of all interactions that have occurred with the Service Provider during the review period.

# **PRINCIPLE 2**

## STRUCTURE THE BOARD TO BE EFFECTIVE AND ADD VALUE

At present the Responsible Entity Board consists of three executive directors, one non-executive director and one alternate director. The names of the current directors and year of appointment is provided below:

Name of Director	Year of Appointment
Glenn Foster	Resigned 23 October 2020 as an Executive Director
	Appointed on 1 February 2021 as a Non- executive Director
Simone Mosse	2019
Richard McCarthy	2018
Vicki Riggio	2018
Phillip Blackmore (Alternate for Vicki Riggio)	2018

As the Responsible Entity's Board consists of a majority of executive directors, a Compliance Committee is appointed in relation to the Trust (refer to Principle 7). None of the directors of the Responsible Entity are independent and they are not remunerated by the Responsible Entity. The Compliance Committee comprises a majority of external members and is chaired by an external member who is not the chair of the Responsible Entity Board.

# **PRINCIPLE 3**

## INSTIL A CULTURE OF ACTING LAWFULLY, ETHICALLY AND RESPONSIBLY

The Responsible Entity relies on a variety of mechanisms to monitor and maintain a culture of acting lawfully, ethically and responsible:

- policies and procedures: a Code of Conduct which articulates and discloses Perpetual's values, cyclical mandatory training, a Whistleblowing Policy and a Gifts, Political Donations, Bribery and Corrupt Practices Policy (further details noted below);
- "The Way We Work" behaviour framework, and risk ratings that are intertwined into its annual performance, remuneration and hiring processes; and
- a regular feedback mechanism in place to assess employee sentiment, with actions implemented in response to results.

These apply to all directors and employees of Perpetual, and the Responsible Entity. The Code of Conduct, The Way We Work and core values supports all aspects of the way the Responsible Entity conducts its business and is embedded into Perpetual's performance management process.

The Code of Conduct draws from and expands on Perpetual's Core Values of integrity, partnership and excellence. The Code of Conduct underpins Perpetual's culture. The Responsible Entity Board and the Compliance Committee are informed of material breaches of the Code of Conduct which relate to the Scheme and the Responsible Entity.

Additional policies deal with a range of issues such as the obligation to maintain client confidentiality and to protect confidential information, the need to make full and timely disclosure of any price sensitive information and to provide a safe workplace for employees, which is free from discrimination. Compliance with Perpetual's Code of Conduct is mandatory for all employees. A breach is considered to be a serious matter that may impact an employee's performance and reward outcomes and may result in disciplinary action, including dismissal.

A full copy of the Code of Conduct is available on Perpetual's website; (https://www.perpetual.com.au/ about/corporate-governance/code-ofconduct).

Perpetual also has a Whistleblowing Policy to protect directors, executives, employees (including current and former), contractors and suppliers (and relatives and dependants of any of these people) who report misconduct, including:

- conduct that breaches any law, regulation, regulatory licence or code that applies to Perpetual;
- fraud, corrupt practices or unethical behaviour;
- bribery;
- unethical behaviour which breaches Perpetual's Code of Conduct or policies;
- inappropriate accounting, control or audit activity; including the irregular use of Perpetual or client monies;
- any conduct that amounts to modern slavery, such as debt bondage and human trafficking of employees; and

 any other conduct which could cause loss to, or be detrimental to the interests or reputation of, Perpetual or its clients.


As part of Perpetual's Whistleblowing Policy, a third party has been engaged to provide an independent and confidential hotline for whistle-blowers who prefer to raise their concern with an external organisation.

A full copy of the Whistleblowing Policy is available on Perpetual's website (https://www.perpetual.com. au/about/corporate-governance/codeof-conduct).

As part of Perpetual's commitment to promoting good corporate conduct and to conducting business in accordance with the highest ethical and legal standards, bribery and corrupt practices will not be tolerated by Perpetual under any circumstances. Perpetual's Gifts, Political Donations, Bribery and Corrupt Practices Policy supports Perpetual's commitment by:

- prohibiting the payment of political donations;
- instituting proper procedures regarding the exchange of gifts;
- clearly outlining Perpetual's zero tolerance for bribery and corruption; and
- including avenues where concerns may be raised.

Material breaches of the Code of Conduct or the Gifts, Political Donations, Bribery and Corrupt Practice policy are managed in accordance with Perpetual's usual issues management process which would include reporting to the Responsible Entity Board and Compliance Committee where the breach relates to a product or service offered by the Responsible Entity.



A full copy of the Gifts, Political Donations, Bribery and Corrupt Practices Policy is available on Perpetual's website (https://www.perpetual.com.au/ about/corporate-governance/code-ofconduct).

Mechanisms are in place to ensure the Responsible Entity Board and the Compliance Committee are informed of material breaches which impact the Trust and the Responsible Entity which would include material breaches of the Code of Conduct and material incidences reported under the Whistleblowing Policy.

# **PRINCIPLE 4**

## SAFEGUARD THE INTEGRITY OF CORPORATE REPORTS

The functions of an audit committee are undertaken by the full Responsible Entity Board with assistance from management. The Responsible Entity has policies and procedures designed to ensure that the Trust's:

- financial reports are true and fair and meet high standards of disclosure and audit integrity; and
- other reports released on ASX are materially accurate and balanced.

This includes policies relating to the preparation, review and sign off process required for the Trust's financial reports, the engagement of the Trust's independent auditors and the review and release of certain reports on the ASX.

The declarations under section 295A of the Corporations Act 2001 provide formal statements to the Responsible Entity Board in relation to the Trust (refer to Principle 7). The declarations confirm the matters required by the Corporations Act in connection with financial reporting. The Responsible Entity receives confirmations from the Service Providers involved in financial reporting and management of the Trust, including the Investment Manager. These confirmations together with the Responsible Entity's Risk and Compliance Framework which includes the service provider oversight framework, assist its staff in making the declarations provided under section 295A of the Corporations Act. The Responsible Entity manages the engagement and monitoring of independent 'external' auditors for the Trust. The Responsible Entity Board receives periodic reports from the external auditors in relation to financial reporting and the compliance plans for the Trust.

# **PRINCIPLE 5**

# MAKE TIMELY AND BALANCED DISCLOSURE

The Responsible Entity has a continuous disclosure policy to ensure compliance with the continuous disclosure requirements of the Corporations Act and the ASX Listing Rules in relation to the Trust which sets out the processes to review and authorise market announcements and which is periodically reviewed to ensure that it is operating effectively. The policy requires timely disclosure of information to be reported to the Responsible Entity's management and/or directors to ensure that, information that a reasonable person would expect to have a material effect on the unit price or would influence an investment decision in relation to any of the Trust, is disclosed to the market. The Responsible Entity's Company Secretary may assist management and/or the directors in making disclosures to the ASX after appropriate Responsible Entity's Board consultation for material market announcements. The Responsible Entity requires service providers, including the Investment Manager, to comply with its policy in relation to continuous disclosure for the Trust.

The Responsible Entity's Company Secretary is the Continuous Disclosure Officer for the Trust in accordance with the ASX Listing Rules.

# **PRINCIPLE 6**

#### RESPECT THE RIGHTS OF UNITHOLDERS

The Responsible Entity is committed to ensuring timely and accurate information about the Trust is available to security holders via the Trust's website. All ASX announcements are promptly posted on the Trust's website: https://www.perpetual.com. au/income/pci-investors/asxannouncements. The annual and half year results financial statements and other communication materials are also published on the website.

In addition to the continuous disclosure obligations, the Responsible Entity receives and responds to formal and informal communications from unitholders and convenes formal and informal meetings of unitholders as requested or required. The meetings are held in accordance with the requirements of the Corporations Act that apply to a registered managed investment scheme. The Responsible Entity has an active program for effective communication with the unitholders and other stakeholders in relation to Trust.

The Responsible Entity is ultimately responsible for ensuring that any complaints received from unitholders are handled in accordance with its policy settings and regulatory requirements. The Responsible Entity is a member of the Australian Financial Complaints Authority ("AFCA") external dispute resolution scheme and, if unitholders are dissatisfied with the handling of their complaint by the Responsible Entity, AFCA may be able to assist unitholders achieve resolution to their complaint. The Responsible Entity is also committed to communicating with unitholders electronically in relation to communications from the unit registry. Unitholders may elect to receive information from the Company's unit registry electronically.

# **PRINCIPLE 7**

#### RECOGNISE AND MANAGE RISK

The Responsible Entity has established a Compliance Committee, comprised of Johanna Turner ("**Chair**"), Virginia Malley and Simone Mosse. A majority of the Responsible Entity Compliance Committee is comprised of external members, including an external independent Chair.

The Compliance Committee meets at least quarterly. The Compliance Committee Terms of Reference sets out its role and responsibilities, which is available on request. The Compliance Committee is responsible for monitoring compliance by the Responsible Entity of the Compliance Plan for the Trust, Trust Constitution and the Corporations Act. It is also responsible for assessing the adequacy of the Compliance Plan for the Trust and making recommendations to the Responsible Entity board.

The Responsible Entity values the importance of robust risk and compliance management. The Responsible Entity operates under the Perpetual Limited ("**Perpetual**") Risk Management Framework ("RMF") which applies to all the activities Perpetual undertakes as Responsible Entity. The RMF aligns to International Standard ISO 31000:2018 'Risk Management Guidelines' and consists of supporting frameworks, programs and policies which have been developed, implemented and are regularly assessed for effectiveness to support the management of the following risk categories considered material to Perpetual: Strategic, People, Financial, Investment, Operational, IT & Cyber Security, Outsourcing, Environmental, Social & Governance, Compliance & Legal and Conduct Risk.

At Perpetual, a current risk register is maintained as part of our formal risk management program. The systems supporting the business have been designed to ensure risks are managed within the boundaries of the Perpetual Risk Appetite Statement ("**RAS**") which articulates the expected behaviours, measures and tolerances that management are to take into account when setting and implementing strategy and running their day-day areas of responsibility.

Perpetual's RMF is reviewed annually and was last updated and approved by the Perpetual Board in June 2021, with other programs and policies supporting the RMF regularly reviewed to ensure they remain fit-for purpose and effective.

All Perpetual Group Executives are accountable for managing risk within their area of responsibility, including the extent to which the Responsible Entity is effectively applying and acting in accordance with the RMF. They are also required to manage risk as part of their business objectives with risk management integrated across business processes.

The RMF is underpinned by the "Three Lines of Defence" model to implement best practice risk management. This model sees the first line, being business unit management, accountable for the day to day identification, ownership and management of risks. The Group Risk, Compliance and Client Advocacy functions represent the second line and consists of risk and compliance management professionals who provide the framework, tools, advice and assistance to enable management to effectively identify, assess and manage risk and meet their compliance obligations, and

is responsible for overseeing and monitoring first line activities. Internal Audit provides independent assurance, representing the third line, and reports to the Audit, Risk and Compliance Committee ("**ARCC**").

The Perpetual Board has the responsibility and commitment to monitor that the organisation has a framework in place to manage risk. The Board's commitment is reflected through the establishment of, and investment in the Perpetual Group Risk, Group Compliance and Internal Audit functions, led by the Chief Risk Officer.

Internal Audit is an integral part of Perpetual's governance and risk management culture and aims to protect Perpetual's earnings, reputation and customers. Perpetual's Internal Audit function reports functionality to the Perpetual Limited Audit, Risk & Compliance Committee, and for administrative purposes, through the Perpetual Chief Risk Officer and is independent from the External Auditor and from Perpetual Executive Management. Internal Audit provides independent and objective assurance, a disciplined approach to the assessment and improvement of risk management and monitoring and reporting on audit findings and recommendations. The Internal Audit Plan (Plan) is approved formally by the ARCC each year and re-assessed quarterly to ensure it is dynamic and continues to address the key risks faced by the Group. Progress against the Plan, changes to the Plan and results of audit activity are reported quarterly to the ARCC.

Perpetual's Audit, Risk and Compliance Committee is responsible for oversight and monitoring of the Perpetual's risk appetite statement, compliance and risk management frameworks and internal control systems, and risk

culture. The ARCC is also responsible for monitoring overall legal and regulatory compliance across Perpetual including the Responsible Entity. The RMF was reviewed, updated and approved by the Perpetual Limited Board during the 2021 financial year. The RMF consists of programs and policies which are designed to address specific risk categories - strategic, financial, operational, outsourcing, investment, reputation, people and compliance, legal and conduct risk. Programs supporting the RMF are regularly reviewed to confirm their appropriateness. The Audit, Risk and Compliance Committee is comprised of Ian Hammond (Chair), Nancy Fox, Craig Ueland and Gregory Cooper. The Audit, Risk and Compliance Committee Terms of Reference sets out its role and responsibilities. This can be obtained on the Perpetual website.

In respect of economic, environmental and social sustainability risks, the Investment Manager is a signatory to the United Nations-supported Principles for Responsible Investment (PRI) and has sought to integrate ESG considerations within its Investment Process via a Responsible Investment Policy. This policy outlines the necessary considerations for incorporating environmental, social and corporate governance factors in the investment decision. The Investment Manager's consideration of ESG factors and labour standards does not include making ethical or moral judgements on particular practices or issues. Instead, when deciding whether to buy, retain or sell an investment, the Manager will consider those ESG factors only to the extent that they are relevant to the current or future value of the investment.

# **PRINCIPLE 8**

## REMUNERATE FAIRLY AND RESPONSIBLY

The Responsible Entity does not have a Remuneration Committee. The fees and expenses which the Responsible Entity is permitted to pay out of the assets of the Trust are set out in the Trust constitution. The Trust financial statements provide details of all fees and expenses paid by the Trust during a financial period.



# LEAD AUDITOR'S INDEPENDENCE DECLARATION

# Lead Auditor's Independence Declaration under Section 307C of the Corporations Act 2001

# To the Directors of Perpetual Trust Services Limited as the Responsible Entity of Perpetual Credit Income Trust

I declare that, to the best of my knowledge and belief, in relation to the audit of Perpetual Credit Income Trust for the financial year ended 30 June 2021 there have been:

- i. no contraventions of the auditor independence requirements as set out in the *Corporations Act 2001* in relation to the audit; and
- ii. no contraventions of any applicable code of professional conduct in relation to the audit.

KPMG

KPMG

JDOVI

Jessica Davis *Partner* Sydney 24 August 2021

KPMG, an Australian partnership and a member firm of the KPMG global organisation of independent member firms affiliated with KPMG International Limited, a private English company limited by guarantee. All rights reserved. The KPMG name and logo are trademarks used under license by the independent member firms of the KPMG global organisation. Liability limited by a scheme approved under Professional Standards Legislation.

# STATEMENT OF COMPREHENSIVE INCOME

	Notes	30 June 2021 \$'000	30 June 2020 \$'000
Investment income			
Distribution income		6,254	3,598
Interest income	3	12,421	14,492
Net gains/(losses) on financial instruments at fair value through profit			<i></i>
or loss	4	20,330	(13,091)
Net foreign exchange gains/(losses) Other income		(102) 24	33 40
Total net investment income/(loss)		38,927	5,072
	-		0,012
Expenses			
Responsible Entity's fees	5(a), 14	137	130
Investment Manager's fees	5(b)	3,148	3,144
Other operating expenses	5(c)	983	1,155
Total expenses	-	4,268	4,429
Profit/(loss)		34,659	643
1010(1033)		34,035	043_
Other comprehensive income			
Total comprehensive income/(loss) for the year	-	34,659	643
Earnings per unit			
Basic and diluted earnings per unit - cents per unit	8	8.66	0.16

The above statement of comprehensive income should be read in conjunction with the accompanying notes.

# **BALANCE SHEET**

	Notes	30 June 2021 \$'000	30 June 2020 \$'000
Assets			
Cash and cash equivalents	13(b)	10,116	11,942
Financial assets at fair value through profit or loss	9	441,076	415,073
Receivables for securities sold		-	5,824
Receivables	11	1,945	1,364
Total assets		453,137	434,203
<b>Liabilities</b> Financial liabilities at fair value through profit or loss Distributions payable Payables for securities purchased	10 6	287 1,298 5,700	2,968 1,210 4,475
Payables	12	377	364
Total liabilities		7,662	9,017
Net assets attributable to unitholders - equity	7	445,475	425,186

The above balance sheet should be read in conjunction with the accompanying notes.

# STATEMENT OF CHANGES IN EQUITY

	Notes	30 June 2021 \$'000	30 June 2020 \$'000
Total equity at the beginning of the year	7	425,186	441,226
Comprehensive income for the year Profit/(loss) Other comprehensive income Total comprehensive income for the year	-	34,659 	643 643
Transactions with unitholders Units issued upon reinvestment of distributions Distributions to unitholders Total transactions with unitholders	7 6, 7	171 (14,541) (14,370)	368 (17,051) (16,683)
Total equity at the end of the year	7	445,475	425,186

The above statement of changes in equity should be read in conjunction with the accompanying notes.

# STATEMENT OF CASH FLOWS

	Notes	30 June 2021 \$'000	30 June 2020 \$'000
Cash flows from operating activities Distributions received Interest received Other income received Investment Manager's fees paid Other operating expenses paid Net cash inflow/(outflow) from operating activities	13(a)	5,639 12,406 336 (3,364) (1,153) 13,864	2,963 14,654 258 (3,385) (1,405) 13,085
Cash flows from investing activities Proceeds from sale of investments Payments for purchase of investments Net cash inflow/(outflow) from investing activities	-	338,493 (339,907) (1,414)	452,220 (586,919) (134,699)
Cash flows from financing activities Distributions paid Net cash inflow/(outflow) from financing activities Net increase/(decrease) in cash and cash equivalents	-	(14,283) (14,283) (1,833)	(15,800) (15,800) (137,414)
Cash and cash equivalents at the beginning of the year		11,942	149,358
Effects of exchange rate changes on cash and cash equivalents Cash and cash equivalents at the end of the year	- 13(b) _	<u> </u>	(2)

The above statement of cash flows should be read in conjunction with the accompanying notes.

# **1** General Information

The annual financial report covers the Perpetual Credit Income Trust (the Trust) as an individual entity. The Trust is a registered managed investment scheme, which was constituted on 9 May 2018, registered with the Australian Securities and Investments Commission on 22 May 2018, commenced operations on 8 May 2019 and its units commenced trading on the Australian Securities Exchange (ASX: PCI) on 14 May 2019. The Trust is domiciled in Australia. For the purpose of the financial statements, the Trust is a for-profit entity.

The Responsible Entity of the Trust is Perpetual Trust Services Limited (ACN 000 142 049, AFSL 236 648) (the Responsible Entity). The Responsible Entity's registered office is Level 18, Angel Place, 123 Pitt Street, Sydney, NSW 2000.

The Investment Manager of the Trust is Perpetual Investment Management Limited (AFSL 234 426) (the Investment Manager).

The investment objective of the Trust is to provide investors with monthly income by investing in a diversified pool of credit and fixed income assets in accordance with the Product Disclosure Statement and the provisions of the Trust's Constitution.

The annual financial report was authorised for issue by the Directors on 24 August 2021. The Directors of the Responsible Entity have the power to amend and reissue the annual financial report.

# 2 Summary of significant accounting policies

The principal accounting policies applied in the preparation of this annual financial report are set out below. These policies have been consistently applied to all years presented, unless otherwise stated.

#### (a) Basis of preparation

The annual financial report is a general purpose financial report prepared in accordance with the Australian Accounting Standards and Interpretations issued by the Australian Accounting Standards Board (AASB) and the *Corporations Act 2001* in Australia.

The annual financial report is prepared on the basis of fair value measurement of assets and liabilities except where otherwise stated.

#### Compliance with International Financial Reporting Standards

The annual financial report also complies with International Financial Reporting Standards and Interpretations issued by the International Accounting Standards Board.

#### Functional and presentation currency

The annual financial report is presented in Australian dollars, which is the Trust's functional currency.

#### Use of estimates

Management makes estimates and assumptions that affect the reported amounts in the financial statements. Estimates and associated assumptions are reviewed regularly and are based on historical experience and various other factors, including expectations of future events that are believed to be reasonable under the circumstances. Where applicable to the fair value measurement, the impact of coronavirus (COVID-19) pandemic is assessed and estimated. Actual results may differ from these estimates.

The use of estimates and critical judgements in fair value measurement that can have significant effect on the amounts recognised in the financial statements is described in note 16(d).

# 2 Summary of significant accounting policies (continued)

#### (b) New accounting standards and interpretations

There are no new accounting standards, amendments and interpretations effective for the first time for the financial year beginning 1 July 2020 that would be expected to have a material impact on the Trust.

#### (c) Financial instruments

#### (i) Classification

The Trust classifies its investments based on its business model for managing those financial instruments and their contractual cash flow characteristics. The Trust's investment portfolio is managed and its performance is evaluated on a fair value basis in accordance with the Trust's documented investment strategy. The Trust evaluates the information about its investments on a fair value basis together with other related financial information.

Derivatives and unlisted unit trusts are classified as financial assets at fair value through profit or loss. Derivative contracts that have negative values are presented as financial liabilities at fair value through profit or loss.

For debt securities, the contractual cash flows are solely payments of principal and interest, however, they are neither held for collecting contractual cash flows nor held both for collecting contractual cash flows and for sale. The collection of contractual cash flows is only incidental to achieving the Trust's business model's objective. Consequently, the debt securities are classified as financial assets at fair value through profit or loss.

#### (ii) Recognition/derecognition

The Trust recognises financial assets and liabilities on the date it becomes party to the purchase contractual agreement (trade date) and recognises changes in fair value of the financial assets or financial liabilities from this date.

Investments are derecognised on the date the Trust becomes party to the sale contractual agreement (trade date).

#### (iii) Measurement

At initial recognition, a financial asset or liability is measured at fair value. Transaction costs are expensed in profit or loss as incurred. Subsequently all financial assets and liabilities are measured at fair value without any deduction for estimated future selling cost. Gains and losses arising from changes in the fair value measurement are recognised in profit or loss in the period in which they arise.

Fair value is the price that would be received to sell an asset or paid to transfer a liability in an orderly transaction between market participants at the measurement date. Further details of fair value measurement are disclosed in note 16(d).

#### (iv) Offsetting financial instruments

Financial assets and liabilities are offset and the net amount is reported in the balance sheet when there is a legally enforceable right to offset the recognised amounts and there is an intention to settle on a net basis, or realise the asset and settle the liability simultaneously.

# 2 Summary of significant accounting policies (continued)

#### (d) Net assets attributable to unitholders

The Trust is a closed-end vehicle and accordingly there are no redemptions by investors. Instead, while the Trust is listed, unitholders who wish to exit their investment will be able to do so via the ASX.

Units in the Trust are listed on the ASX and traded by unitholders. The units can be traded on the ASX at any time for cash based on the listed price. While the Trust is listed and liquidity is generally expected to exist in the secondary market (ASX), there are no guarantees that an active trading market with sufficient liquidity will be available.

The Trust's units are classified as equity as the Trust satisfies all criteria for the classification of puttable financial instruments as equity under AASB 132 *Financial Instruments: Presentation*.

#### (e) Cash and cash equivalents

For the purpose of presentation in the statement of cash flows, cash and cash equivalents include cash at bank, margin accounts, other short term and highly liquid financial assets with a maturity period of three months or less from the date of acquisition that are readily convertible to known amounts of cash and which are subject to an insignificant risk of changes in value.

Margin accounts comprise cash held as collateral for derivative transactions. The cash is held by the broker and is only available to meet margin calls.

#### (f) Receivables

Receivables include accrued income and receivables for securities sold. Amounts are generally received within 30 days of being accrued for.

These amounts are recognised initially at fair value and subsequently measured at amortised cost. At each reporting date, the Trust shall measure the loss allowance on receivables at an amount equal to the lifetime expected credit losses if the credit risk has increased significantly since initial recognition. If, at the reporting date, the credit risk has not increased significantly since initial recognition, the Trust shall measure the loss allowance at an amount equal to 12-month expected credit losses. Significant financial difficulties of the counterparty, probability that the counterparty will enter bankruptcy or financial reorganisation, and default in payments are all considered indicators that a loss allowance may be required. If the credit risk increases to the point that it is considered to be credit impaired, interest income will be calculated based on the gross carrying amount adjusted for the loss allowance.

The amount of the impairment loss is recognised in profit or loss within other operating expenses. When a trade receivable for which an impairment allowance had been recognised becomes uncollectible in a subsequent period, it is written off against the allowance account. Subsequent recoveries of amounts previously written off are credited against other operating expenses in profit or loss.

## (g) Payables

Payables include accrued expenses and payables for securities purchased which are unpaid at the end of the reporting date. Amounts are generally paid within 30 days of being accrued for.

# 2 Summary of significant accounting policies (continued)

#### (h) Investment income

Interest income from financial assets at amortised cost is recognised using the effective interest method and includes interest from cash and cash equivalents.

Interest from financial assets at fair value through profit or loss is determined based on the contractual coupon interest rate and includes interest from debt securities.

Distribution income from financial assets at fair value through profit or loss is recognised in profit or loss when the Trust's right to receive payment is established.

Other changes in fair value for such instruments are recorded in accordance with the accounting policies described in note 2(c).

#### (i) Expenses

All expenses, including Investment Manager's fees and Responsible Entity's fees are recognised in profit or loss on an accruals basis.

#### (j) Income tax

The Trust is not subject to income tax provided the taxable income of the Trust is attributed in full to its unitholders each financial year either by way of cash or reinvestment. Unitholders are subject to income tax at their own marginal tax rates on amounts attributable to them.

The benefits of foreign tax paid are passed on to unitholders, providing certain conditions are met.

#### (k) Distributions

Distributions are payable as set out in the Trust's Constitution. Such distributions are recognised as payable when they are determined by the Responsible Entity of the Trust.

#### (I) Goods and Services Tax

Goods and Services Tax (GST) is incurred on the cost of various services provided to the Trust by third parties. The Trust qualifies for Reduced Input Tax Credit; hence expenses such as Responsible Entity's fees have been recognised in profit or loss net of the amount of GST recoverable from the Australian Taxation Office. Payables are stated with the amount of GST included. The net amount of GST recoverable is included in receivables in the balance sheet. Cash flows are included in the statement of cash flows on a gross basis.

#### (m) Foreign currency translation

Foreign currency transactions are translated into the functional currency using the exchange rates prevailing at the date of the transactions. Foreign exchange gains and losses resulting from the settlement of such transactions and from the translations at year end exchange rates of monetary assets and liabilities denominated in foreign currencies are recognised in profit or loss.

Non-monetary items that are measured at fair value in a foreign currency are translated using the exchange rates at the date when fair value was determined. Translation differences on assets and liabilities carried at fair value are reported in profit or loss on a net basis within net gains/(losses) on financial instruments at fair value through profit or loss.

## 3 Interest income

	30 June 2021 \$'000	30 June 2020 \$'000
Cash and cash equivalents	(3)	109
Debt securities	12,424	<u>14,383</u>
<b>Total</b>	12,421	14,492

## 4 Net gains/(losses) on financial instruments at fair value through profit or loss

Net gains/(losses) arising from changes in the fair value measurement comprise:

	30 June 2021 \$'000	30 June 2020 \$'000
Net unrealised gains/(losses) on financial instruments at fair value through profit or loss Net realised gains/(losses) on financial instruments at fair value through profit or	17,320	(11,583)
loss	3,010	(1,508)
Net gains/(losses) on financial instruments at fair value through profit or loss	20,330	(13,091)_

## 5 Expenses

All expenses are recognised, net of the amount of Goods and Services Tax (GST) recoverable from the taxation authority, in profit or loss on an accruals basis.

#### (a) Responsible Entity's fees

The Responsible Entity, Perpetual Trust Services Limited, is entitled to receive between 0.03% - 0.05% per annum (net of RITC) of the Net Asset Value of the Trust and is also entitled to be paid remuneration for Additional Fund Administration Services in the manner and at the time as set out in Investment Management Agreement. The Responsible Entity's fees are calculated and accrued daily and paid monthly in arrears. Further details of the Responsible Entity's fees are disclosed in note 14.

## 5 Expenses (continued)

#### (b) Investment Manager's fees

The Investment Manager, Perpetual Investment Management Limited, receives management fees of 0.72% per annum (net of RITC) of the Net Asset Value of the Trust. In accordance with the PDS dated 8 March 2019, the Net Asset Value of the Trust is calculated daily by deducting all liabilities, which includes declared but unpaid distributions, calculated in accordance with the Responsible Entity's Unit pricing and Valuation Policy and Australian Accounting Standards (AAS) from the total value of assets of the Trust. The management fees are calculated and accrued daily and paid monthly in arrears.

	30 June 2021 \$'000	30 June 2020 \$'000
Investment Manager's fees	3,148	3,144

The Manager is appointed for an initial term of ten years unless terminated earlier (Initial Term). The Investment Management Agreement will be automatically extended for a further five year term on the expiry of the Initial Term (Extended Term) unless terminated earlier in accordance with its terms.

If the Investment Management Agreement is terminated during the term, then in certain circumstances the Manager will be entitled to a termination payment equal to the Management fee rate multiplied by the number of years in the Initial Term or Extended Term and the value of the total Portfolio as at the termination date, reduced by one one hundred and twentieth (1/120) for Initial Term or one sixtieth (1/60) for Extended Term for each whole calendar month that has elapsed between the commencement date or the commencement of the Extended Term and the termination date.

The Manager paid for all of the costs incurred in raising capital under the Offer in accordance with the PDS dated 8 March 2019. If the Investment Management Agreement is terminated during the Initial Term, then in certain circumstances the Manager will be entitled to be reimbursed for these costs, reduced by one one hundred and twentieth (1/120) for each whole calendar month that has elapsed between the commencement date and the termination date.

#### (c) Other operating expenses

	30 June 2021 \$'000	30 June 2020 \$'000
Auditors' remuneration	55	59
ASX fees	95	56
Registry services	182	204
Custody administration fees	79	59
Other expenses	572	777_
Total other operating expenses	983	1,155

# 5 Expenses (continued)

## (d) Auditor's remuneration

	30 June 2021 \$	30 June 2020 \$
Audit and review of financial statements - KPMG Tax compliance services - KPMG Audit and review of compliance plan - PwC	44,133 8,567 	48,235 8,034 
Audit and review of compliance plan - PwC Total auditor's remuneration	2,42 55,12	

Audit fees were paid or payable by the Trust.

# 6 Distributions to unitholders

The distributions for the year were as follows:

	30 June 2021 \$'000	30 June 2021 CPU	30 June 2020 \$'000	30 June 2020 CPU
Distributions paid - July	1,264	0.3157	1,599	0.3997
Distributions paid - August	1.273	0.3179	1,597	0.3993
Distributions paid - September	1,188	0.2968	1,544	0.3860
Distributions paid - October	1,227	0.3066	1,499	0.3745
Distributions paid - November	1,139	0.2845	1,449	0.3622
Distributions paid - December	1,191	0.2974	1,497	0.3741
Distributions paid - January	1,197	0.2989	1,498	0.3741
Distributions paid - February	1,084	0.2707	1,401	0.3501
Distributions paid - March	1,210	0.3022	1,307	0.3264
Distributions paid - April	1,168	0.2917	1,209	0.3019
Distributions paid - May	1,302	0.3253	1,241	0.3099
Distributions payable - June	1,298	0.3241	1,210	0.3023
Total distributions	14,541		17,051	

## 7 Net assets attributable to unitholders

Movements in the number of units and net assets attributable to unitholders during the year were as follows:

	30 June 2021 Units '000	30 June 2020 Units '000	30 June 2021 \$'000	30 June 2020 \$'000
Net assets attributable to unitholders				
Opening balance	400,334	400,000	425,186	441,226
Units issued upon reinvestment of distributions	155	334	171	368
Distributions to unitholders	-	-	(14,541)	(17,051)
Profit/(loss)			34,659	643
Closing balance	400,489	400,334	445,475	425,186

As stipulated within the Trust's Constitution, each unit represents a right to an individual unit in the Trust and does not extend to a right to the underlying assets of the Trust. There are no separate classes of units and each unit has the same right attaching to it as all other units of the Trust.

#### Capital risk management

The Trust considers its net assets attributable to unitholders as capital.

## 8 Earnings per unit

	30 June 2021	30 June 2020
Profit/(loss) attributable to unitholders (\$'000)	34,659	643
Weighted average number of units on issue ('000)	400,383	400,210
Basic and diluted earnings per unit (cents per unit)	8.66	0.16

Basic and diluted earnings per unit is calculated by dividing the profit attributable to unitholders of the Trust by the weighted average number of units on issue during the year. There is no difference between basic and diluted earnings per unit as no units are dilutive in nature.

# 9 Financial assets at fair value through profit or loss

	30 June 2021 \$'000	30 June 2020 \$'000
Derivatives		
Futures	358	24
Swaps	1,720	458
Debt securities	306,653	331,992
Unlisted unit trusts	132,345	82,599
Total financial assets at fair value through profit or loss	441,076	415,073

# 10 Financial liabilities at fair value through profit or loss

	30 June 2021 \$'000	30 June 2020 \$'000
Derivatives		
Futures	-	447
Swaps	287	2,521
Total financial liabilities at fair value through profit or loss	287	2,968

# **11 Receivables**

	30 June 2021 \$'000	30 June 2020 \$'000
Distributions receivable	1,769	1,154
Interest receivable	129	114
Other receivables	<u>47</u>	<u>96</u>
<b>Total receivables</b>	1,945	1,364

# 12 Payables

	30 June 2021 \$'000	30 June 2020 \$'000
Responsible Entity's fees payable	69	69
Investment Manager's fees payable	283	269
Audit fees payable	11	11
Other payable	14	15
Total payables	377	364

# 13 Reconciliation of profit/(loss) to net cash inflow/(outflow) from operating activities

	30 June 2021 \$'000	30 June 2020 \$'000
(a) Reconciliation of profit/(loss) to net cash inflow/(outflow) from operating activities Profit/(loss) (Increase)/decrease in distributions receivable (Increase)/decrease in interest receivable (Increase)/decrease in other receivables Increase/(decrease) in payables Net (gains)/losses on financial instruments at fair value through profit or loss Net foreign exchange (gains)/losses Net cash inflow/(outflow) from operating activities	34,659 (615) (15) 49 14 (20,330) <u>102</u> 13,864	643 (635) 162 (52) (91) 13,091 (33) 13,085
(b) Components of cash and cash equivalents		
Cash at the end of the year as shown in the statement of cash flows is reconciled to the balance sheet as follows:		
Cash at bank Margin accounts Total cash and cash equivalents	9,813 303 10,116	9,400 2,542 11,942
(c) Non-cash financing activities During the year, the following distribution payments were satisfied by the issue of units under the distribution reinvestment plan	171	368

## 14 Related party transactions

#### **Responsible Entity**

The Responsible Entity of Perpetual Credit Income Trust is Perpetual Trust Services Limited (ACN 000 142 049, AFSL 236 648), a wholly owned subsidiary of Perpetual Limited (ACN 000 431 827).

The Trust does not employ personnel in its own right. However, it is required to have an incorporated Responsible Entity to manage the activities of the Trust and this is considered the key management personnel.

#### Key management personnel

(a) Directors

The Directors of Perpetual Trust Services Limited during the year and up to the date of this report are shown below. The Directors were in office for this entire year except where stated otherwise.

Name	Date of appointment/resignation
Glenn Foster	Resigned as Director on 23 October 2020
	Appointed as Non-Executive Director on 1 February 2021
Richard McCarthy	
Simone Mosse	
Vicki Riggio	
Phillip Blackmore	Alternate Director for Vicki Riggio

(b) Other key management personnel

There were no other persons with responsibility for planning, directing and controlling the activities of the Trust, directly or indirectly, during or since the end of the financial year.

#### Key management personnel unitholdings

No key management personnel of the Responsible Entity held units in the Trust as at 30 June 2021.

#### Key management personnel compensation

Key management personnel do not receive any remuneration directly from the Trust. They receive remuneration from a related party of the Responsible Entity in their capacity as Directors or employees of the Responsible Entity or its related parties. Consequently, the Trust does not pay any compensation to its key management personnel. Payments made from the Trust to the Responsible Entity do not include any amounts attributable to the compensation of key management personnel.

#### Key management personnel loan disclosures

The Trust has not made, guaranteed or secured, directly or indirectly, any loans to the key management personnel or their personally related entities at any time during the reporting year.

#### Other transactions within the Trust

Apart from those details disclosed in this note, no key management personnel have entered into a material contract with the Trust since the end of the previous financial year and there were no material contracts involving Director's interests existing at year end.

## 14 Related party transactions (continued)

#### **Investment Manager**

The Investment Manager, Perpetual Investment Management Limited, is a related party to the Trust. In accordance with AASB 124 *Related Party Disclosures*, a member of the same group as the Responsible Entity (who provides key management personnel services) is a related party.

Under the terms of the Investment Management Agreement, the Investment Manager is entitled to receive Investment Manager's fees calculated by reference to the net asset value of the Trust. Further details of the Investment Manager's fees are disclosed in note 5.

#### **Responsible Entity's fees and other transactions**

Under the terms of the Trust's Constitution, the Responsible Entity is entitled to receive Responsible Entity's fees calculated by reference to the net asset value of the Trust.

The transactions during the year and amounts payable at the reporting date between the Trust and the Responsible Entity were as follows:

	30 June 2021 \$	30 June 2020 \$
Responsible Entity's fees	136,655	129,729
Responsible Entity's fees payable	69,462	68,857

#### **Related party unitholdings**

Parties related to the Trust (including the Responsible Entity, its related parties and other schemes managed by the Responsible Entity) held units in the Trust as follows:

#### 30 June 2021

Unitholders	Number of units held '000	Interest held %	Number of units acquired '000	Number of units disposed '000	Distributions paid/payable \$'000
Perpetual Super Wrap	32	0.0	-	-	1
30 June 2020 Unitholders	Number of units held '000	Interest held %	Number of units acquired '000	Number of units disposed '000	Distributions paid/payable \$'000
Perpetual Super Wrap	32	0.0	32	-	1

# 14 Related party transactions (continued)

#### Investments

The Trust held investments in the following scheme which is also managed by the Responsible Entity or its related parties:

#### 30 June 2021

Investments	Number of units held '000	Fair value of investments \$'000	Interest held %	Number of units acquired '000	Number of units disposed '000	Distributions received/ receivable \$'000
Perpetual Loan Fund	127,554	132,345	67.6	45,467	-	6,254
30 June 2020 Investments	Number of units held '000	Fair value of investments \$'000	Interest held %	Number of units acquired '000	Number of units disposed '000	Distributions received/ receivable \$'000
Perpetual Loan Fund	82,087	82,599	56.4	34,233	-	3,598

# **15 Structured entities**

A structured entity is an entity that has been designed so that voting or similar rights are not the dominant factor in deciding control and the relevant activities are directed by means of contractual arrangements.

The Trust considers all investments in unlisted unit trusts to be structured entities. The Trust invests in related unlisted unit trusts for the purpose of capital appreciation and earning investment income.

The unlisted unit trusts are invested in accordance with the investment strategy by their respective investment managers. The return of the unlisted unit trusts is exposed to the variability of the performance of their investments. The unlisted unit trusts finance their operations by issuing redeemable units which are puttable at the holder's option and entitle the holder to a proportional stake in the respective trusts' net assets and distributions.

The Trust's exposure to structured entities at 30 June 2021 was \$132,344,807 (2020: \$82,599,041).

The fair value of these entities is included in financial assets at fair value through profit or loss in the balance sheet.

The Trust's maximum exposure to loss from its interests in the structured entities is equal to the total fair value of its investments in these entities as there are no off balance sheet exposures relating to them. The Trust's exposure to any risk from the structured entities will cease when these investments are disposed of.

The Trust does not have current commitments or intentions and contractual obligations to provide financial or other support to the structured entities. There are no loans or advances currently made to these entities.

## 15 Structured entities (continued)

#### Unconsolidated subsidiaries

The Trust applies the investment entity exception to consolidation available under AASB 10 *Consolidated Financial Statements* and measures its subsidiaries at fair value through profit or loss.

The following unconsolidated structured entities are considered to be the Trust's subsidiaries at the reporting date:

	Fair value		Ownership interest	
	30 June 2021 \$'000	30 June 2020 \$'000	30 June 2021 %	30 June 2020 %
Perpetual Loan Fund	132,345	82,599	67.6	56.4

The principal place of business for the above entity is Sydney, Australia.

## 16 Financial risk management

The Trust's activities expose it to a variety of financial risks. The management of these risks is undertaken by the Trust's Investment Manager who has been appointed by the Responsible Entity under an Investment Management Agreement to manage the Trust's assets in accordance with the Investment Objective and Strategy.

The Responsible Entity has in place a framework which includes:

• The Investment Manager providing the Responsible Entity with regular reports on their compliance with the Investment Management Agreement;

• Completion of regular reviews on the Service Provider which may include a review of the investment managers risk management framework to manage the financial risks of the Trust; and

• Regular reporting on the liquidity of the Trust in accordance with the Trust's Liquidity Risk Management Statement.

The Trust's Investment Manager has in place a framework to identify and manage the financial risks in accordance with the investment objective and strategy. This includes an investment due diligence process and on-going monitoring of the investments in the Trust. Specific controls the Investment Manager applies to manage the financial risks are detailed under each risk specified below.

#### (a) Market risk

#### (i) Currency risk

Currency risk arises as the fair value or future cash flows of monetary securities denominated in foreign currency will fluctuate due to changes in exchange rates. The currency risk relating to non-monetary assets and liabilities is a component of price risk not currency risk. However, Investment Manager monitors the exposures on all foreign currency denominated assets and liabilities.

The Trust held cross currency swaps to protect the valuation of financial assets and liabilities against variations in the exchange rates. The Trust does not designate any derivatives as hedges, and hence these derivative financial instrument are classified at fair value through profit or loss.

The Trust did not have any significant exposure to currency risk (net of foreign currency exposure arising from derivatives) at the reporting date.

## (a) Market risk (continued)

#### (ii) Interest rate risk

Interest rate risk is the risk that the fair value or future cash flows of a financial instrument will fluctuate because of changes in market interest rates. The Trust is exposed to cash flow interest rate risk on financial instruments with floating interest rates. Financial instruments with fixed interest rates expose the Trust to fair value interest rate risk.

The Trust's exposure to interest rate risk also arises from cash and cash equivalents, which earn/charge a floating rate of interest.

The following table summarises the Trust's exposure to interest rate risk:

	Floating interest rate \$'000	Fixed interest rate \$'000	Non-interest bearing \$'000	Total \$'000
30 June 2021				
<b>Financial assets</b> Cash and cash equivalents Debt securities Derivatives	10,116 153,432 -	- 153,221 2,078	-	10,116 306,653 2,078
Financial liabilities Derivatives	-	287	-	287
	Floating interest rate \$'000	Fixed interest rate \$'000	Non-interest bearing \$'000	Total \$'000
30 June 2020				
Financial assets Cash and cash equivalents Debt securities Derivatives	11,942 156,544 -	- 175,448 482	- - -	11,942 331,992 482
Financial liabilities Derivatives	-	2,968	-	2,968

The table presented in note 16(a)(iv) summarises sensitivity analysis to interest rate risk. This analysis assumes that all other variables, in particular foreign currency exchange rates remain constant.

## (a) Market risk (continued)

## (iii) Price risk

Price risk is the risk that the fair value or future cash flows of a financial instrument will fluctuate because of changes in market prices (other than those arising from interest rate risk or currency risk).

The Trust predominantly invests in debt securities. As a result, the price risk arising from the Trust's investments is impacted by movements in interest rates and is reflected in note 16(a)(ii).

The fair value of the Trust's investments exposed to price risk was as follows:

	30 June 2021 \$'000	30 June 2020 \$'000
Units in fixed income trust	132,345	82,599
	132,345	82,599

The table presented in note 16(a)(iv) summarises sensitivity analysis to price risk. This analysis assumes that all other variables remain constant.

## (iv) Sensitivity analysis

The following table summarises the sensitivity of the profit and net assets attributable to unitholders to interest rate risk and price risk. The reasonably possible movements in the risk variables have been determined based on Investment Manager's best estimate, having regard to a number of factors, including historical levels of changes in interest rates and historical correlation of the Trust's investments with the relevant benchmark and market volatility. However, actual movements in the risk variables may be greater or less than anticipated due to a number of factors, including unusual large market movements resulting from changes in the performance of and/or correlation between the performance of the economies, markets and securities in which the Trust invests. As a result, historic variations in risk variables should not be used to predict future variations in the risk variables.

			profit/net le to unitholders
	Sensitivity rates		
		30 June	30 June
		2021	2020
		\$'000	\$'000
Interest rate risk	+0.10%	319	-
	-0.10%	(319)	-
	+0.25%	-	1,279
	-0.25%	-	(1,279)
Price risk			
Units in fixed income trust	+5%	6,617	4,130
	-5%	(6,617)	(4,130)

#### (b) Credit risk

Credit risk is the risk that a counterparty will be unable to pay amounts when they fall due. The main concentration of counterparty credit risk, to which the Trust is exposed to, arises predominantly from the Trust's investments in debt securities. The Trust is also exposed to counterparty credit risk on derivative financial instruments, cash and cash equivalents, and receivables for securities sold. The maximum exposure to credit risk at the reporting date is the carrying amount of the financial assets. None of these assets are impaired nor past due but not impaired.

The Trust determines credit risk and measures expected credit losses for financial assets measured at amortised cost using probability of default, exposure at default and loss given default. Investment Manager considers relevant, historical analysis and forward looking information in determining any expected credit loss. At the reporting date, all receivables and cash and cash equivalents are held with approved counterparties and are either callable on demand or due within 30 days. Investment Manager considers the probability of default to be low, as a result, no loss allowance has been recognised based on 12-month expected credit losses as any such impairment would be wholly insignificant to the Trust.

#### (i) Debt securities

Investment management processes include the consideration of counterparty risk. The Investment Manager may refer to the credit ratings issued by rating agencies to assess the creditworthiness of counterparties. The Investment Manager consider (among other things) branding, stability and security marketability of counterparties and consistently monitor exposure through electronic systems.

The Investment Manager monitors the credit ratings of debt securities on a regular basis.

The table below sets out the analysis of debt securities by credit ratings as issued by Standard & Poor's:

30 June 2021	AAA to AA- \$'000	A+ to A- \$'000	BBB+ to BBB- \$'000	BB+ to B- \$'000	NON- RATED \$'000	Total \$'000
Debt securities	<u> </u>	<u>19,120</u> 19,120	<u>136,248</u> 136,248	<u>    19,023  </u> 19,023	<u>131,371</u> 131,371	<u>306,653</u> 306,653
30 June 2020	AAA to AA- \$'000	A+ to A- \$'000	BBB+ to BBB- \$'000	BB+ to B- \$'000	NON- RATED \$'000	Total \$'000
Debt securities	<u> </u>	<u>37,489</u> 37,489	<u>149,639</u> 149,639	<u>15,299</u> 15,299	<u>129,565</u> 129,565	<u>331,992</u> 331,992

Debt securities that are not rated by Standard & Poor's may be rated by other rating agencies.

#### (ii) Derivative financial instruments

The risk of counterparty default in a derivative transaction is minimised by predominantly using exchange traded derivatives (except for currency hedging, contracts for differences, and occasionally other approved over the counter instruments). The exchange traded derivatives are only executed and cleared through approved members of the exchanges. For over the counter derivatives, minimum credit ratings apply for counterparties at the time of entering into a contract and ISDA agreements are put in place with counterparties.

## (b) Credit risk (continued)

#### (iii) Cash and cash equivalents

The exposure to credit risk for cash and cash equivalents is low as all counterparties have a rating of A or higher (as determined by Standard & Poor's).

## (iv) Receivables for securities sold

All transactions in debt securities are settled/paid for upon delivery using approved brokers. The risk of default is considered low, as delivery of securities sold is only made once the broker has received payment from the counterparty. Payments on securities acquired are only made after the broker has received the securities. The trade will fail if either party fails to meet its obligations.

All transactions in unlisted unit trusts are settled/unitised when unit prices are issued. The risk of default is considered low except when trading in a suspended unlisted unit trust.

## (c) Liquidity risk

Liquidity risk is the risk that the Trust will not be able to meet its financial obligations as they fall due.

The Trust is a closed end vehicle and not exposed to any cash redemptions.

The Trust's investment in Perpetual Loan Fund is considered illiquid as the redemption is subject to the withdrawal offer made by its responsible entity.

The following table summarises the contractual maturities of financial liabilities, including interest payments where applicable:

			Contractual	cash flows	
30 June 2021	Carrying amount \$'000	At call \$'000	less than 6 months \$'000	6 - 12 months \$'000	more than 12 months \$'000
Non-derivative financial liabilities					
Distributions payable	1,298	-	1,298	-	-
Payables for securities purchased	5,700	-	5,700	-	-
Payables	377		377		
Total	7,375		7,375		
Derivative financial liabilities					
Swaps	287				
Outflow	-	-	48	48	2,803
Inflow			(22)	(22)	(2,392)
Total	287		26	26	411

## (c) Liquidity risk (continued)

lessmoreCarrying amountthan 6 At call \$'0006 - 12 months \$'000than 12 months \$'000Non-derivative financial liabilities Distributions payable1,210 4,475- 1,210 - 4,475- - - - - - - - - - - - - - - - - - - - - - - - - - - - - - - - - - - - - - - - - - - - - - - - - - - - - - - - - - - - - - - - - - - - - - - - - - - - - - - - - - - - - - - - - - - - - - - - - - - - - - - - - - - - - - - - - - - - - - - - - - - - - - - - - - - - - - - - - - - - - - - - - - - - - - - - - - - - - - - - - - - - - - - - - - - - - - - - - - - - - - - - - - - - - - - - - - - - - - - - - - - - - - - - - - - - - - - - - - - - - - - - - - - - - - - - - - - - - - - - - - - - - - - - - - - - - - - - - - - - - - - - - - - - - - - - - - - - - - - - - - - - - - -				Contractual	cash flows	
30 June 2020amount \$'000At call \$'000months \$'000months \$'000Non-derivative financial liabilities Distributions payable1,210-1,210-Payables for securities purchased4,475-4,475Payables364-364				less		more
30 June 2020       \$'000       \$'000       \$'000       \$'000         Non-derivative financial liabilities         Distributions payable       1,210       -       1,210       -         Payables for securities purchased       4,475       -       4,475       -         Payables       364       -       364       -       -		Carrying		than 6	6 - 12	than 12
Non-derivative financial liabilitiesDistributions payable1,210Payables for securities purchased4,475-4,475-Payables364-364		amount	At call	months	months	months
Distributions payable       1,210       -       1,210       -       -         Payables for securities purchased       4,475       -       4,475       -       -         Payables       364       -       364       -       -       -	June 2020	\$'000	\$'000	\$'000	\$'000	\$'000
Distributions payable       1,210       -       1,210       -       -         Payables for securities purchased       4,475       -       4,475       -       -         Payables       364       -       364       -       -       -						
Payables for securities purchased         4,475         -         4,475         -         -         -         -         -         -         -         -         -         -         -         -         -         -         -         -         -         -         -         -         -         -         -         -         -         -         -         -         -         -         -         -         -         -         -         -         -         -         -         -         -         -         -         -         -         -         -         -         -         -         -         -         -         -         -         -         -         -         -         -         -         -         -         -         -         -         -         -         -         -         -         -         -         -         -         -         -         -         -         -         -         -         -         -         -         -         -         -         -         -         -         -         -         -         -         -         -           -	n-derivative financial liabilities					
Payables 364		1,210	-	1,210	-	-
•	yables for securities purchased	4,475	-	4,475	-	-
	yables	364		364		
Total6,0496,049	tal	6,049		6,049		
Derivative financial liabilities	rivative financial liabilities					
Futures 447 - 447	tures	447	-	447	-	-
Swaps 2.521	raps	2,521				
Outflow 599 599 27,010	utflow	, -	-	599	599	27,010
Inflow	Iflow	-	-	(329)	(329)	(24,958)
	tal	2,968			270	2,052

#### (d) Fair value measurement

The Trust classifies fair value measurement of its financial assets and liabilities using a fair value hierarchy model that reflects the subjectivity of the inputs used in making the measurements. The fair value hierarchy has the following levels:

- Quoted prices (unadjusted) in active markets for identical assets or liabilities (level 1);
- Inputs other than quoted prices included within level 1 that are observable for the asset or liability, either directly (that is, as prices) or indirectly (that is, derived from prices) (level 2); and
- Inputs for the asset or liability that are not based on observable market data (unobservable inputs) (level 3).

## (i) Fair value in an active market (level 1)

The fair value of financial assets and liabilities traded in active markets is based on quoted market prices at the end of the reporting period without any deduction for estimated future selling costs.

A financial instrument is regarded as quoted in an active market if quoted prices are readily and regularly available from an exchange, dealer, broker, industry group, pricing service or regulatory agency, and those prices represent actual and regularly occurring market transactions on an arm's length basis.

Listed securities and exchange traded derivatives are valued at the last traded price. For the majority of these financial instruments, information provided by the independent pricing services is relied upon for valuation.

#### (ii) Fair value in an inactive or unquoted market (level 2 and level 3)

The fair value of financial assets and liabilities that are not traded in an active market is determined by using valuation techniques. These include the use of recent arm's length transactions, reference to current fair value of a substantially similar other instrument, discounted cash flow techniques, option pricing models or any other valuation techniques that provide a reliable estimate of prices obtained in actual market transactions.

### (d) Fair value measurement (continued)

#### (ii) Fair value in an inactive or unquoted market (level 2 and level 3) (continued)

Valuation models use observable data to the extent practicable. However, areas such as credit risk (both own and counterparty), volatilities and correlations require Investment Manager to make estimates. Changes in the assumptions about these factors could affect the reported fair value of financial instruments. The output of a model is always an estimate or approximation of a value that cannot be determined with certainty, and valuation techniques employed may not fully reflect all factors relevant to the positions held.

Debt securities are generally valued using broker quotes. Where discounted cash flow techniques are used, estimated future cash flows are based on Investment Manager's best estimates and the discount rate used is a market rate at the end of the reporting period applicable for an instrument with similar terms and conditions. Management monitored credit spreads closely and conducted regular review to ensure any estimates and assumptions used in the valuation model remained appropriate.

The fair value of derivatives that are not exchange traded is estimated at the amount that would be received or paid to terminate the contract at the end of the reporting period taking into account current market conditions (volatility and appropriate yield curve) and the current creditworthiness of the counterparties.

Investments in unlisted unit trusts are recorded at the redemption value per unit as reported by the investment managers of such trusts.

The Scheme's level 3 asset include Perpetual Loan Fund which is valued using the redemption value per unit as reported by the Investment Manager without any adjustment.

The following tables present the Trust's financial assets and liabilities (by class) measured at fair value according to the fair value hierarchy:

30 June 2021	Level 1 \$'000	Level 2 \$'000	Level 3 \$'000	Total \$'000
Financial assets at fair value through profit or loss Derivatives				
Futures	358	-	-	358
Swaps	-	1,720	-	1,720
Debt securities	16,644	290,009	-	306,653
Unlisted unit trusts			132,345	132,345
Total	17,002	291,729	132,345	441,076
Financial liabilities at fair value through profit or loss Derivatives				
Swaps	-	287	-	287
Total		287	-	287

## (d) Fair value measurement (continued)

30 June 2020	Level 1 \$'000	Level 2 \$'000	Level 3 \$'000	Total \$'000
Financial assets at fair value through profit or loss Derivatives				
Futures Swaps	24	-	-	24 458
Debt securities Unlisted unit trusts	5,204	458 326,788 -	- - 82,599	456 331,992 82,599
Total	5,228	327,246	82,599	415,073
Financial liabilities at fair value through profit or loss Derivatives				
Futures	447	-	-	447
Swaps		2,521		2,521
Total	447	2,521	<u> </u>	2,968

#### Transfers between levels

The Trust's policy is to recognise transfers into and transfers out of fair value hierarchy levels at the end of the reporting period.

There were no transfers between levels for the years ended 30 June 2021 and 30 June 2020.

Fair value measurements using significant unobservable inputs (level 3)

The following tables present the movement in level 3 instruments, by class of financial instruments, for the years ended 30 June 2021 and 30 June 2020:

30 June 2021	Unlisted unit trusts \$'000	Total \$'000
Opening balance Purchases Gains/(losses) recognised in profit or loss <b>Closing balance</b>	82,599 46,486 <u>3,260</u> 132,345	82,599 46,486 <u>3,260</u> 132,345
Total unrealised gains/(losses) for the year included in the statement of comprehensive income for financial instruments held at the end of the year	3,260	3,260

## (d) Fair value measurement (continued)

Fair value measurements using significant unobservable inputs (level 3) (continued)

30 June 2020	Unlisted unit trusts \$'000	Total \$'000
Opening balance Purchases Gains/(losses) recognised in profit or loss Closing balance	49,712 35,850 (2,963) 82,599	49,712 35,850 (2,963) 82,599
Total unrealised gains/(losses) for the year included in the statement of comprehensive income for financial instruments held at the end of the year	(2,963)	(2,963)

# 17 Offsetting financial assets and financial liabilities

Financial assets and liabilities are offset and the net amount is reported in the balance sheet when there is a legally enforceable right to offset the recognised amounts and there is an intention to settle on a net basis or realise the asset and settle the liability simultaneously. The gross and net positions of financial assets and liabilities that have been offset in the balance sheet are disclosed in the first three columns of the table below:

	Effects of offsetting on the balance sheet		Related amounts not offset		
	Gross	Gross amounts set off in the balance	Net amounts presented in the balance	Amounts subject to master netting arrange-	Net
30 June 2021	amounts \$'000	sheet \$'000	sheet \$'000	ments \$'000	amounts \$'000
Financial assets Derivative financial instruments	2 0 7 9		2 079	(662)	4 445
Total	2,078 2,078		<u>2,078</u> <u>2,078</u>	<u>(663)</u> (663)	<u>    1,415                               </u>
Financial liabilities Margin accounts	(510)	-	(510)	376	(134)
Derivative financial instruments <b>Total</b>	<u>(287)</u> (797)	<u> </u>	<u>(287)</u> (797)	<u> </u>	<u>-</u> (134)_

# 17 Offsetting financial assets and financial liabilities (continued)

	Effects of offsetting on the balance sheet		Related amounts not offset		
		Gross amounts set off in the	Net amounts presented in the	Amounts subject to master netting	
	Gross	balance	balance	arrange-	Net
30 June 2020	amounts \$'000	sheet \$'000	sheet \$'000	ments \$'000	amounts \$'000
Financial assets					
Margin accounts	2,542	-	2,542	(697)	1,845
Derivative financial instruments	482		482		482
Total	3,024		3,024	(697)	2,327
Financial liabilities					
Derivative financial instruments	(2,968)		(2,968)	697	(2,271)
Total	(2,968)		(2,968)	697	(2,271)

#### Master netting arrangement - not currently enforceable

Agreements with derivative counterparties are based on the ISDA Master Agreements. Under the terms of these arrangements, only where certain credit events occur (such as default), the net position owing/receivable to a single counterparty in the same currency will be taken as owing and all the relevant arrangements terminated. As the Trust does not presently have a legally enforceable right of set-off, these amounts have not been offset in the balance sheet, but have been presented separately in this note.

# **18 Derivative financial instruments**

A derivative is a financial instrument or other contract which is settled at a future date and whose value changes in response to the change in a specified interest rate, financial instrument price, commodity price, foreign currency exchange rates, index of prices or rates, credit rating or credit index or other variables.

Derivative financial instruments require no initial net investment or an initial net investment that is smaller than would be required for other types of contracts that would be expected to have a similar response to changes in market factors.

Derivative transactions include many different instruments such as foreign exchange forward contracts, futures and options. Derivatives are considered to be part of the investment process and the use of derivatives is an essential part of the Trust's portfolio management. Derivatives are not managed in isolation. Consequently, the use of derivatives is multifaceted and includes:

- hedging to protect an asset or liability of the Trust against a fluctuation in market values or to reduce volatility;
- a substitution for trading of physical securities; and
- adjusting asset exposures within the parameters set in the investment strategy, and adjusting the duration of fixed interest portfolios or the weighted average maturity of cash portfolios.

# 18 Derivative financial instruments (continued)

While derivatives are used for trading purposes, they are not used to gear (leverage) a portfolio. Gearing a portfolio would occur if the level of exposure to the markets exceeds the underlying value of the Trust.

The Trust held the following derivative instruments during the year:

## (a) Futures

Futures are contractual obligations to buy or sell financial instruments on a future date at a specified price established in an organised market. The futures contracts are collateralised by cash or marketable securities. Changes in futures contracts' values are usually settled net daily with the exchange.

## (b) Swaps

Swaps are derivative instruments in which two counterparties agree to exchange one stream of cash flow against another stream.

Cross currency swaps are valued at fair value which is based on the estimated amount the Trust would pay or receive to terminate the currency derivatives at the balance sheet date, taking into account current interest rates, foreign exchange rates, volatility and the current creditworthiness of the currency derivatives counterparties. Cross currency swaps are used to hedge the Trust's interest rate and foreign currency exposure. However, hedge accounting has not been applied.

#### Risk exposures and fair value measurements

Information about the Trust's exposure to financial risks and the methods and assumptions used in determining fair values is provided in note 16. The maximum exposure to credit risk at the end of the reporting period is the carrying amount of the derivative financial instruments.

## **19 Segment information**

The Trust is organised into one main operating segment with only one key function, being the investment of funds predominantly in Australia together with opportunistic investments globally.

## 20 Events occurring after the reporting period

On 26 July 2021, the Directors declared a distribution of 0.3165 cents per ordinary unit which amounted to \$1,267,438 and was paid on 9 August 2021.

The uncertainty around COVID-19 continues to present social and economic challenges and the resulting impact on the capital markets remains uncertain. Since the reporting date, there have been no significant changes in the valuation of the Trust's investment portfolio arising from the changes in the estimates and assumptions in relation to COVID-19.

No other significant events have occurred since the reporting date which would have an impact on the financial position of the Trust disclosed in the balance sheet as at 30 June 2021 or on the results and cash flows of the Trust for the year ended on that date.

# 21 Contingent assets, liabilities and commitments

There were no outstanding contingent assets, liabilities or commitments as at 30 June 2021 and 30 June 2020.



In the opinion of the Directors of Perpetual Trust Services Limited, the Responsible Entity of Perpetual Credit Income Trust:

- (a) the annual financial report and notes, set out on pages 19 to 46, are in accordance with the *Corporations Act 2001*, including:
  - complying with Australian Accounting Standards and Interpretations issued by the Australian Accounting Standards Board, the *Corporations Regulations 2001* and other mandatory professional reporting requirements; and
  - (ii) giving a true and fair view of the Trust's financial position as at 30 June 2021 and of its performance for the financial year ended on that date;
- (b) there are reasonable grounds to believe that the Trust will be able to pay its debts as and when they become due and payable; and
- (c) note 2(a) confirms that the annual financial report complies with International Financial Reporting Standards and Interpretations issued by the International Accounting Standards Board.

This declaration is made in accordance with a resolution of the Directors.

Director

Sydney 24 August 2021



TO THE UNITHOLDERS OF PERPETUAL CREDIT INCOME TRUST



# Independent Auditor's Report

# To the unitholders of Perpetual Credit Income Trust

# Opinion

We have audited the *Financial Report* of Perpetual Credit Income Trust (the Trust).

In our opinion, the accompanying Financial Report of the Trust is in accordance with the *Corporations Act 2001*, including:

- giving a true and fair view of the Trust's financial position as at 30 June 2021 and of its financial performance for the year ended on that date; and
- complying with Australian Accounting Standards and the Corporations Regulations 2001.

The Financial Report comprises:

- Balance sheet as at 30 June 2021
- Statement of comprehensive income, Statement of changes in equity, and Statement of cash flows for the year then ended
- Notes including a summary of significant accounting policies
- Directors' Declaration.

## **Basis for opinion**

We conducted our audit in accordance with *Australian Auditing Standards*. We believe that the audit evidence we have obtained is sufficient and appropriate to provide a basis for our opinion.

Our responsibilities under those standards are further described in the *Auditor's responsibilities for the audit of the Financial Report* section of our report.

We are independent of the Trust in accordance with the *Corporations Act 2001* and the ethical requirements of the *Accounting Professional and Ethical Standards Board's APES 110 Code of Ethics for Professional Accountants (including Independence Standards)* (the Code) that are relevant to our audit of the Financial Report in Australia. We have fulfilled our other ethical responsibilities in accordance with the Code.

KPMG, an Australian partnership and a member firm of the KPMG global organisation of independent member firms affiliated with KPMG International Limited, a private English company limited by guarantee. All rights reserved. The KPMG name and logo are trademarks used under license by the independent member firms of the KPMG global organisation. Liability limited by a scheme approved under Professional Standards Legislation.



# **Key Audit Matters**

Key Audit Matters are those matters that, in our professional judgement, were of most significance in our audit of the Financial Report of the current period.

These matters were addressed in the context of our audit of the Financial Report as a whole, and in forming our opinion thereon, and we do not provide a separate opinion on these matters.

Valuation and existence of financial assets (\$441.1m) and financial liabilities (\$0.29m) at fair value through profit or loss		
Refer to Note 9 and 10 to the Financial Report		
The key audit matter	How the matter was addressed in our audit	
<ul> <li>Financial assets and liabilities at fair value through profit or loss (FVTPL) are comprised of investments in:</li> <li>unlisted unit trusts (Perpetual Loan Fund);</li> <li>debt securities, including corporate bonds, international bonds, mortgage backed securities, loans and floating rate notes;</li> <li>derivative assets including futures and swaps;</li> <li>derivative liabilities (swaps).</li> <li>Valuation and existence of financial assets and financial liabilities at FVTPL is a key audit matter due to the:</li> <li>size of the Trust's investments which are significant to its financial position. The investment in Perpetual Loan Fund and the investments in debt securities comprise 29% and 68%, respectively, of the Trust's total assets at year end;</li> <li>Trust outsources certain financial reporting processes and controls in relation to the valuation and existence of these assets and liabilities to external service organisations. These service organisations include the custodian, the fund administrator, which provide administrative support to the Trust, and the investment manager. This requires us to understand processes, assess controls and the flow of information between these service organisations,</li> </ul>	<ul> <li>Our procedures included:</li> <li>We assessed the appropriateness of the accounting policies applied by the Trust, including those relevant to the fair value hierarchy of investments against the requirements of the accounting standards.</li> <li>We obtained and read the Trust's custodian's and fund administrator's GS007 (<i>Guidance Statement 007 Audit Implications of the Use of Service Organisations for Investment Management Services</i>) assurance reports to understand the custodian's financial assets and liabilities.</li> <li>We obtained and read the Trust's investment manager's GS007 assurance report to understand the investment manager's processes and controls to the Trust's custodian.</li> <li>We assessed the reputation, professional competence and independence of the auditors of the GS007 assurance reports.</li> <li>We checked the valuation of the unit holdings in Perpetual Loan Fund, as recorded in the Trust's Financial Report, to the audited financial report of Perpetual Loan Fund.</li> <li>With the involvement of our valuation</li> </ul>	



<ul> <li>relevant to the Trust's financial reporting; and</li> <li>Importance of the performance of Perpetual Loan Fund and debt securities in driving the Trust's investment income and capital performance, as reported in the Financial Report.</li> </ul>	specialists, we performed the valuation of the underlying assets of Perpetual Loan Fund using independently sourced market data for observable inputs, such as, published credit spreads and margins. We compared these valuations to the fair value of the underlying assets.
As a result, this was the area with greatest effect on our overall audit strategy and allocation of senior resources in planning and performing our audit.	• We assessed the valuation of the unit price of Perpetual Loan Fund against the net assets per unit held of the Perpetual Loan Fund.
In assessing this Key Audit Matter, we involved our valuation specialists, who understand the Trust's investment profile and business and the economic environment it operates in.	<ul> <li>With the involvement of our valuation specialists, we assessed the fair value of debt securities by re-performing the valuation by comparing observable inputs, including broker-quoted prices to independently sourced market data providers.</li> </ul>
	• With the involvement of our valuation specialists, we independently recalculated the valuation of derivative liabilities using independently sourced market data for observable inputs, such as interest rates and foreign exchange rates. We compared this valuation to the fair value of derivative liabilities recognised by the Trust.
	• We checked the ownership and quantity of investments to external custody reports as at 30 June 2021.
	• We assessed quantitative and qualitative disclosures, including those relevant to the fair value hierarchy of investments, against the requirements of the accounting standards.

## **Other Information**

Other Information is financial and non-financial information in Perpetual Credit Income Trust's annual reporting which is provided in addition to the Financial Report and the Auditor's Report. The Directors of Perpetual Trust Services Limited (the Responsible Entity) are responsible for the Other Information.

Our opinion on the Financial Report does not cover the Other Information and, accordingly, we do not express an audit opinion or any form of assurance conclusion thereon.

In connection with our audit of the Financial Report, our responsibility is to read the Other Information. In doing so, we consider whether the Other Information is materially inconsistent with the Financial Report or our knowledge obtained in the audit, or otherwise appears to be materially misstated.

We are required to report if we conclude that there is a material misstatement of this Other



Information, and based on the work we have performed on the Other Information that we obtained prior to the date of this Auditor's Report we have nothing to report.

## Responsibilities of the Directors for the Financial Report

The Directors of Perpetual Trust Services Limited (the Responsible Entity) are responsible for:

- preparing the Financial Report that gives a true and fair view in accordance with Australian Accounting Standards and the Corporations Act 2001
- implementing necessary internal control to enable the preparation of a Financial Report that gives a true and fair view and is free from material misstatement, whether due to fraud or error
- assessing the Trust's ability to continue as a going concern and whether the use of the going concern basis of accounting is appropriate. This includes disclosing, as applicable, matters related to going concern and using the going concern basis of accounting unless they either intend to liquidate the Trust or to cease operations, or have no realistic alternative but to do so.

## Auditor's responsibilities for the audit of the Financial Report

Our objective is:

- to obtain reasonable assurance about whether the Financial Report as a whole is free from material misstatement, whether due to fraud or error; and
- to issue an Auditor's Report that includes our opinion.

Reasonable assurance is a high level of assurance, but is not a guarantee that an audit conducted in accordance with *Australian Auditing Standards* will always detect a material misstatement when it exists.

Misstatements can arise from fraud or error. They are considered material if, individually or in the aggregate, they could reasonably be expected to influence the economic decisions of users taken on the basis of the Financial Report.

A further description of our responsibilities for the audit of the Financial Report is located at the *Auditing and Assurance Standards Board* website at:

https://www.auasb.gov.au/admin/file/content102/c3/ar2\_2020.pdf. This description forms part of our Auditor's Report.

КРМЙ

KPMG

DOVIS

Jessica Davis

Partner

Sydney

24 August 2021

Additional information required by the Australian Securities Exchange Limited Listing Rules and not disclosed elsewhere in this report is as follows. The information is current as at 30 July 2021 unless otherwise indicated.

## A. Corporate governance statement

Refer to the annual financial report.

## B. Substantial unitholders

There are no substantial unitholders.

## C. Classes of units

Refer to the annual financial report, note 7.

## D. Voting rights

Voting rights which may attach to or be imposed on any unit or class of units is as follows:

(a) on a show of hands each unitholder has one vote; and

(b) on a poll, each unitholder has one vote for each dollar of the value of the total units they have in Trust.

## E. Distribution of units

Analysis of numbers of unitholders by size of holding:

Size of holding	Number of holders	Total units	Percentage
1 - 1000	139	47,349	0.01%
1,001 - 5,000	619	2,054,917	0.52%
5,001 - 10,000	917	7,645,223	1.91%
10,001 - 100,000	6,207	227,586,874	56.82%
100,001 and over	587	163,178,382	40.74%
	8,469	400,512,745	100.00%

The number of unitholders holding less than a marketable parcel is 82 and they hold 4,058 units.

## F. Twenty largest unitholders

The names of the twenty largest unitholders are listed below:

Unitholder	Numbers of units	Percentage
HSBC Custody Nominees (Australia) Limited	14,352,225	3.58%
BNP Paribas Nominees Pty Ltd	7,380,452	1.84%
Navigator Australia Ltd	7,054,263	1.76%
J P Morgan Nominees Australia Pty Limited	3,090,656	0.77%
The Art Gallery Board	2,692,471	0.67%
Netwealth Investments Limited (Wrap Services A/C)	2,584,142	0.65%
Elizikat Investments Pty Ltd	1,933,244	0.48%
First Samuel Ltd	1,852,687	0.46%
Netwealth Investments Limited (Super Services A/C)	1,823,769	0.46%
The Corporation Of The Trustees Of The Order Of The Sisters Of		
Mercy In QLD	1,363,636	0.34%
Beluga Blue Pty Ltd	1,363,636	0.34%
Geat Incorporated (Geat-Preservation Fund A/C)	1,359,372	0.34%
AK Clough Holdings Pty Ltd	1,021,103	0.25%
Mrs Gillian Mary Smith	1,011,000	0.25%
Luna Pty Limited	995,000	0.25%
Milpera Pty Ltd	909,091	0.23%

## F. Twenty largest unitholders (continued)

Unitholder	Numbers of units	Percentage
Sisters Of The Perpetual Adoration Of The Blessed Sacrament Ltd	909,090	0.23%
The Law Society Of SA Legal Practitioners Fidelity Fund	909,090	0.23%
Stewartville Pty Ltd	868,707	0.22%
Carama Pty Ltd	720,000	0.18%

## G. Stock exchange listing

The Trust's units are listed on the Australian Securities Exchange (ASX) and are traded under the code PCI.

## H. Voluntary escrow

There are no restricted units in the Trust or units subject to voluntary escrow.

## I. Unquoted units

There are no unquoted units on issue.

## J. Review of operations and activities for the reporting period

Refer to the Directors' report contained within the annual report.

## K. On-market buy back

There is no current on-market buy back.

## L. Cash and Assets used

During the year, the Trust invested in accordance with the investment objective and guidelines as set out in the latest Product Disclosure Statement of the Trust dated 8 March 2019 and in accordance with the Trust's Constitution.

#### M. List of investments held by the Trust at 30 June 2021

Unlisted unit trust	Fair Value \$'000
onnoted dnit trast	
Perpetual Loan Fund	132,345
Total Unlisted unit trust	132,345
Debt securities	
ALE Direct Property Trust	1,107
Ampol Limited	7,135
Apollo Trust SR 2017-2	2,758
APT Pipeline Limited	1,625
Aurizon Finance Pty Limited	3,059
Aurizon Network Pty Limited	3,013
AusNet Services Holdings	5,790
Bank Of Queensland Limited	6,057
Barclays Bank PLC	3,510
Bendigo and Adelaide Bank	3,480
Bluescope Finance	9,917
BNP Paribas	12,802
Boral Finance Pty Limited	1,158
Brisbane Airport	2,243
Byrns Smith Unit Trust	8,772
Centuria Capital 2 Fund	5,978
Challenger Limited	254

# M. List of investments held by the Trust at 30 June 2021 (continued)

# Debt securities (continued)

Civmec Holdings Limited	5,505
Conquest Trust Srs2018-1	411
CPIF Finance Pty Limited	3,233
Credit Agricole S.A.	2,834
Downer Grp Finance Pty Limited	7,543
Emeco Pty Limited	5,772
Flexi Trust Srs2020-1	3,365
Flexi Trust Srs2019-2	2,020
FP Turbo Srs2019-1	506
GAIF	1,867
GTA Finance Co Pty Limited	1,712
Heritage Bank Limited	3,356
HSBC	3,012
Humm ABS Trust Srs2021-1	610
IMB Limited	4,029
Incited Pivot Limited	8,836
Insurance Australia Group Limited	9,271
Kingfisher Trust Series 2019-1	9,243
Lendlease Finance Limited	9,243 7,807
Liberty Funding Pty Limited Srs 2019-1SME	6,234
Liberty Funding Pty Limited Srs 2019-13ME	947
Liberty Funding Pty Limited Srs2020-1SME	
Light Trust Srs 2019-1	1,249 3,685
Lion Trust Srs 2020-1	
	2,059 1,706
Longwall Relocation Syndicated Loan Macquarie Bank Limited	
Macquarie Bank Limited	10,798
Mineral Resources Limited	2,008 5,160
National Australia Bank	5,197
	-
Omni Bridgeway Limited Pacific National Finance	11,168 4,525
Peet Limited	4,325
Perenti Finance Pty Limited	4,300 5,695
Qantas Airways Limited	7,145
QBE Insurance Group Limited	4,145
QPH Finance Co Pty Limited	2,048
Salute Trust Srs 2021-1	723
Santos Finance Limited	5,093
Scentre Group Trust	6,627
SMHL Srs2020-1	1,830
Suncorp Bank	5,146
The Superannuation Members Srs 2019-2	4,076
The Superannuation Members Srs 2019-1	5,345
The Superannuation Members Srs 2016-1	891
Think Tank Trust Srs 2019-1	2,316
Torrens Trust Series 2019-1	6,192
Torrens Trust Srs 2021-1	2,296
Transurban Queensland Finance Pty Limited	4,138
Vicinity Centres	3,887
Wesfarmers Limited	2,626
Westconnex Finance Company Pty Limited	6,157
Westpac Banking Corporation	3,135
Woodside Finance Limited	5,337
Zenith Pacific Pty Limited	3,113
Total Debt securities	306,653

## M. List of investments held by the Trust at 30 June 2021 (continued)

Derivatives	
Futures	358
Swaps	1,433
Total Derivatives	1,791
Total	440,789

## N. Investment transactions

The total number of transactions entered during the year was 520. The total brokerage paid during the year was \$17,261.

# O. Total Management Fees paid or accrued during the year

Refer to the annual financial report, note 5.

# DIRECTORY

# **RESPONSIBLE ENTITY**

Perpetual Trust Services Limited ABN 48 000 142 049 AFSL 236 648

# **REGISTERED OFFICE**

Level 18, Angel Place 123 Pitt Street Sydney NSW 2000

# DIRECTORS

Glenn Foster Richard McCarthy Simone Mosse Vicki Riggio Phillip Blackmore (Alternate)

# COMPANY SECRETARIES

Gananatha Minithantri Sylvie Dimarco Mary Kapoka

# **INVESTMENT MANAGER**

Perpetual Investment Management Limited Level 18, 123 Pitt Street Sydney NSW 2000 AFSL 234 426

# AUDITOR

KPMG International Towers Sydney 3 300 Barangaroo Avenue Sydney NSW 2000

AUSTRALIAN SECURITIES EXCHANGE CODE ASX:PCI

# UNIT REGISTRY

Automic Pty Ltd Level 5, 126 Phillip Street Sydney NSW 2000

# WEBSITE

www.perpetualincome.com.au

