PERPETUAL CREDIT INCOME TRUST

ASX: PCI

Investment update

December 2023

Investment objective

To provide investors with monthly income by investing in a diversified pool of credit and fixed income assets.

Portfolio snapshot

As at 31 December 2023	Amount
ASX unit price	\$1.080
NTA per unit 1	\$1.096

¹ Daily Net Tangible Asset (NTA) is available at www.perpetualincome.com.au

All figures are in Australian dollars (AUD), unless otherwise stated. All figures are unaudited and approximate. Past performance is not indicative of future performance. NTA figures are calculated as at the end of day on the last business day of the month.

Key information

As at 31 December 2023

ASX code: PCI

Structure: Listed Investment Trust

Listing date: 14 May 2019

Market capitalisation: \$433 million

Units on issue: 400,967,882

Distributions: Monthly

Management costs: 0.88% p.a. ²

Manager Perpetual Investment

Management Limited

Responsible Entity: Perpetual Trust Services

Limited

Investment performance³

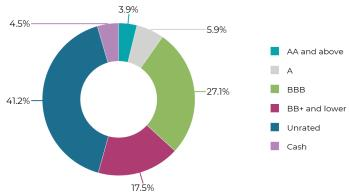
As at 31 December 2023	1 mth	3 mths	6 mths	1 yr	3 yrs p.a.	5 yrs p.a.	Since incep. p.a.
PCI Investment Portfolio (net)	0.9%	2.4%	5.1%	9.3%	5.4%	-	4.6%
Target Return ⁴	0.6%	1.9%	3.8%	7.4%	5.1%	-	4.7%
Distribution Return	0.6%	1.9%	3.8%	7.8%	5.4%	-	4.7%
RBA Cash Rate	0.4%	1.1%	2.1%	4.0%	1.8%	-	1.3%

³ Investment returns have been calculated on the growth of Net Tangible Assets (NTA) after taking into account all operating expenses (including management costs) and assuming reinvestment of distributions on the ex-date. Distribution return has been calculated based on the PCI investment portfolio return less the growth of NTA. Past performance is not indicative of future performance. Since inception return is from allotment on 8 May 2019. The comparison to the RBA Cash Rate is not intended to compare an investment in PCI to a cash holding. The PCI investment portfolio is of higher risk than an investment in cash.

Portfolio summary

As at 31 December 2023	Amount
Number of holdings	122
Number of issuers	83
Running yield	8.1%
Portfolio weighted average life	2.8 years
Interest rate duration	35 days

Ratings breakdown



Source: Standard & Poor's and Perpetual Asset Management Australia. Data is as at 31 December 2023. All figures are unaudited and approximate.

² Estimate inclusive of net effect of GST.

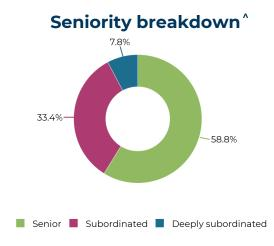
⁴ Target Return is RBA Cash Rate + 3.25% p.a. (net of fees) through the economic cycle. This is a target only and may not be achieved.

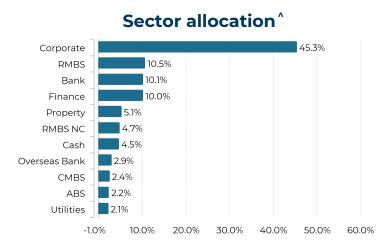
Distributions CPU 5

The table below shows the distribution in cents per unit for each distribution period in the respective financial year.

As at 31 December 2023	Jul	Aug	Sep	Oct	Nov	Dec	Jan	Feb	Mar	Apr	May	Jun	FYTD
FY2020	0.40	0.40	0.39	0.37	0.36	0.37	0.37	0.35	0.33	0.30	0.31	0.30	4.26
FY2021	0.32	0.32	0.30	0.31	0.28	0.30	0.30	0.27	0.30	0.29	0.33	0.32	3.63
FY2022	0.32	0.32	0.31	0.32	0.31	0.35	0.35	0.36	0.41	0.39	0.46	0.49	4.38
FY2023	0.42	0.47	0.47	0.51	0.52	0.56	0.56	0.53	0.60	0.61	0.70	0.97	6.90
FY2024	0.67	0.68	0.67	0.68	0.68	0.68	-	-	-	-	-	-	4.06

⁵ Distributions are stated as cents per unit and have been rounded to two decimal places. Detailed distribution announcements are available on the PCI website and are stated in Australian dollars rather than cents per unit. Past performance is not indicative of future performance.





[^] Source: Bloomberg and Perpetual Asset Management Australia. Data is as at 31 December 2023. All figures are unaudited and approximate. Allocations may not sum to 100% due to rounding.

Portfolio update

Moderating inflation and monetary policy expectations were positive for credit, equity and bond markets during December. The mounting "soft landing" narrative continued to buoy momentum in the final month of 2024 as US bond markets brought forward their expectations of the first Fed rate cut to March 2024. The rally from the October lows continued and movements in the US bond markets largely led the Australian bond market. Australian 10-year benchmark bond yields rallied 46 basis points in December finishing down at 3.96% as the RBA left cash rates unchanged during the month.

Floating rate bonds continued to rally as spreads tightened in both Australia and the US. The Trust benefitted from rallying credit spreads, contributing strongly to performance. Domestic and offshore bank exposures were particularly strong performers, including a small number of US dollar denominated bonds which benefitted from the robust rally in US Credit. Note that all foreign currency exposures held in the Trust are hedged back to Australian Dollars. Non-financial corporates were also positive despite trailing financial spreads over the month.

The Trust's running income remains a key contributor to return with the portfolio continuing to collect a solid yield premium above the RBA cash rate. Income return was broad based, with robust contributions from non-financial corporates, financials and securitised sectors. At month end, the Trust's running income was 8.1%.

Sector and risk allocations were broadly maintained during December. In late December, the Manager elected to selectively trim domestic financial exposures to lock in profits from recent spread contraction and added a senior bond from Lend Lease in the secondary market. The USD denominated fixed rate issue was attractively priced relative to domestic comparables.

The outlook for credit remains delicately poised with macroeconomic indicators the most significant headwind for spreads. The Manager remains focused on identifying attractively priced issues from companies or issuers with market leading positions and strong balance sheets.

Investment objective

To provide investors with monthly income by investing in a diversified pool of credit and fixed income assets.

Target return

To target a total return of RBA Cash Rate plus 3.25% p.a. (net of fees) through the economic cycle. This is a target only and may not be achieved.

Investment strategy

The Perpetual Credit Income Trust invests in a diversified and actively managed portfolio of credit and fixed income assets.

The Trust will typically hold 50 to 100 assets.

30% - 100%	Investment grade assets
0% - 70%	Unrated or sub-investment grade assets
70% - 100%	Assets denominated in AUD
0% - 30%	Assets denominated in foreign currencies (which are typically hedged back to AUD)
0% - 70%	Perpetual Loan Fund
< 5%	Perpetual Securitised Credit Fund

The Trust will diversify exposure and will have maximum exposure limits to issuers.

Typical investments will include corporate bonds, floating rate notes, securitised assets and private debt (for example, corporate loans).

About the manager

The Trust's investment portfolio is managed by Perpetual Investment Management Limited, part of the Perpetual Group, who believes the key to investing in credit and fixed income assets is constructing a well diversified portfolio of quality assets. Its experienced and highly regarded investment team actively manages investments based on fundamental research and analysis of quality, value and risk.

Portfolio managers



Michael Korber Managing Director, Credit & Fixed Income

Portfolio manager: Perpetual Credit Income Trust Perpetual Pure Credit Alpha

Michael has over 41 years' experience, having been involved in credit markets since their development in Australia during the 1990's. Unlike many other fixed income portfolio managers in this market, Michael has a background in lending and banking, understanding credit risk in a fundamental way.



Michael Murphy Senior High Yield Analyst

Portfolio manager: Perpetual Loan Fund

Michael is an experienced credit markets specialist, having prevoiously worked in high yield, private debt and leverage finance roles. As portfolio manager of the Perpetual Loan Fund, Michael has a focus on sourcing and assessing higher yielding income opportunities.

For more information Investor relations



Karen Trau
P: 02 9229 3138
E: karen.trau@perpetual.com.au

This monthly report has been prepared by Perpetual Investment Management Limited ABN 18 000 866 535, AFSL 234426 (PIML). It is authorised for release by Perpetual Trust Services Limited ABN 48 000 142 049, AFSL 236648 (PTSL). PTSL is the responsible entity and issuer of the units in Perpetual Credit Income Trust ARSN 626 053 496 (Trust). PTSL has appointed PIML to act as the manager of the Trust. This monthly report is general information only and is not intended to provide you with financial advice or take into account your objectives, financial situation or needs. You should consider, with a financial adviser, whether the information is suitable for your circumstances. To the extent permitted by law, no liability is accepted for any loss or damage as a result of any reliance on this information. Past performance is not indicative of future performance. This information is believed to be accurate at the time of compilation and is provided in good faith. This report may contain information contributed by third parties. PIML and PTSL do not warrant the accuracy or completeness of any information contributed by a third party. Any views expressed in this monthly report are opinions of the author at the time of writing and do no constitute a recommendation to act.

Before making any investment decisions you should consider the Product Disclosure Statement (PDS) for the Trust issued by PTSL and the Trust's other periodic and continuous disclosure announcements lodged with the Australian Securities Exchange (ASX), which are available at www.perpetualincome.com.au or can be obtained by calling 1300 778 468 (within Australia) or +61(2) 9299 9621 (from overseas).

No company in the Perpetual Group (Perpetual Group means Perpetual Limited ABN 86 000 431 827 and its subsidiaries) guarantees the performance of the Trust or the return of an investor's capital. This information does not constitute an offer, invitation, solicitation or recommendation with respect to the purchase or sale of the Trust's units.

This report may contain information, data or material, including ratings (Content) obtained from third parties, including ratings from credit ratings agencies such as Standard & Poor's. Reproduction and distribution of the Content in any form is prohibited except with the prior written permission of the relevant third party. Third party content providers, and their affiliates and suppliers (Content Providers), do not guarantee the accuracy, adequacy, completeness, timeliness or availability of the Content, and are not responsible for any errors or omissions (negligent or otherwise), regardless of the cause, or for the results obtained from the use of such Content. In no event shall Content Providers be liable for any damages, costs, expenses, legal fees, or losses (including lost income or lost profit and opportunity costs) in connection with any use of the Content. A reference to a particular investment or security, a rating or any observation concerning an investment that is part of the Content obtained from the Content Providers is not a recommendation to buy, sell or hold such investment or security, does not address the suitability of an investment or security and should not be relied on as investment advice. Credit ratings are statements of opinions and are not statements of fact.



Page 4 of 4 Perpetual Credit Income Trust