PERPETUAL CREDIT INCOME TRUST

ARSN 626 053 496

INVESTMENT UPDATE May 2020

INVESTMENT OBJECTIVE

To provide investors with monthly income by investing in a diversified pool of credit and fixed income assets.

PORTFOLIO SNAPSHOT

AS AT 31 MAY 2020	AMOUNT				
ASX unit price	\$0.960				
NTA per unit ¹	\$1.054				

Daily Net Tangible Asset (NTA) is available at www.perpetualincome.com.au

All figures are in Australian dollars (AUD), unless otherwise stated. All figures are unaudited and approximate. Past performance is not indicative of future performance. NTA figures are calculated as at the end of day on the last business day of the month.

INVESTMENT PERFORMANCE⁴

KEY TRUST INFORMATION²

AS AT 31 MAY 2020	
ASX code:	PCI
Structure:	Listed Investment Tr
Listing date:	14 May 2019
Market capitalisation:	\$384 million
Units on issue:	400,333,882
Distributions:	Monthly
Management costs:	0.88% p.a. ³
Manager:	Perpetual Investmen

nist

Responsible Entity: Limited

² Perpetual Credit Income Trust ARSN 626 053 496.

³ Estimate inclusive of net effect of GST.

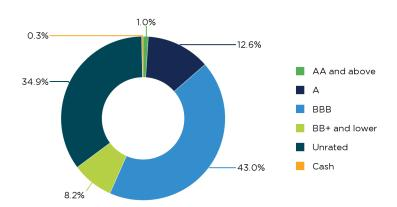
AS AT 31 MAY 2020	1 MTH	3 MTHS	6 MTHS	1 YR	3 YRS P.A.	5 YRS P.A.	SINCE INCEP P.A.
PCI Investment portfolio	1.1%	-3.4%	-2.5%	-0.7%	-	-	-0.5%
Returns net of operating expenses							
RBA Cash Rate	0.0%	0.1%	0.3%	0.7%	-	-	0.8%
Excess returns	1.1%	-3.5%	-2.7%	-1.4%	-	-	-1.3%
Distribution return	0.3%	0.9%	1.8%	3.6%	-	-	3.4%

⁴ Investment returns, net of management costs have been calculated on the growth of Net Tangible Assets (NTA) after taking into account all operating expenses (including management costs) and assuming reinvestment of distributions on the ex-date. Distribution return has been calculated based on the PCI investment portfolio return less the growth of NTA. Past performance is not indicative of future performance. Since inception return is from allotment on 8 May 2019. Investment return and index return may not sum to excess return due to rounding.

PORTFOLIO SUMMARY

AS AT 31 MAY 2020	AMOUNT				
Number of holdings	101				
Number of issuers	73				
Running yield	4.3%				
Portfolio weighted average life	4.6 years				
Interest rate duration	28 days				

RATINGS BREAKDOWN



Source: Standard & Poor's and Perpetual Investments. Data is as at 31 May 2020. All figures are unaudited and approximate.

DISTRIBUTIONS CPU⁵

PCI announced a 0.31 cent per unit (CPU) distribution for May paid on 5 June 2020. The annualised financial year to date distribution rate is 3.82%^{*}. This is in line with the Trust's target return objective of the RBA cash rate + 3.25% (net of fees) through the economic cycle.

*Based on NTA per unit as at 30 June 2019. Past performance is not indicative of future performance.

AS AT 31 MAY 2020	JUL	AUG	SEP	ост	NOV	DEC	JAN	FEB	MAR	APR	ΜΑΥ	JUN	FYTD
FY2019	-	-	-	-	-	-	-	-	-	-	-	0.09	0.09
FY2020	0.40	0.40	0.39	0.37	0.36	0.37	0.37	0.35	0.33	0.30	0.31	-	3.96

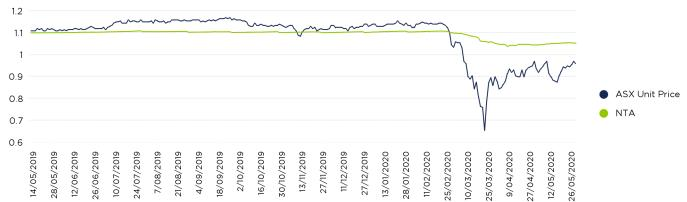
⁵ Distributions are stated as cents per unit and have been rounded to two decimal places. Detailed distribution announcements are available on the PCI website and are stated in Australian dollars rather than cents per unit.

TOTAL UNITHOLDER RETURN

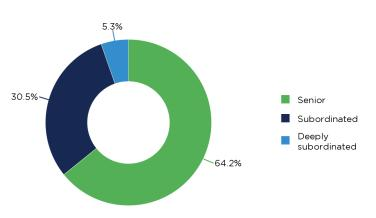
AS AT 31 MAY 2020	1 МТН	3 MTHS	6 MTHS	1 YR	3 YRS P.A.	5 YRS P.A	SINCE INCEP P.A.
Total unitholder return	-0.7%	-7.2%	-12.2%	-10.2%	-	-	-9.8%
RBA Cash Rate	0.0%	0.1%	0.3%	0.7%	-	-	0.8%
Excess returns	-0.7%	-7.3%	-12.4%	-11.0%	-	-	-10.6%
Distribution return	0.3%	0.9%	1.7%	3.3%	-	-	2.4%

⁶ Total unitholder return - ASX unit price performance with reinvestment of distributions has been calculated on the growth of the ASX unit price and assumes reinvestment of distributions on the ex-date. Distribution return has been calculated based on the total unitholder return less the growth in the ASX unit price over the period. Past performance is not indicative of future performance. Since inception return is from listing on 14 May 2019, initial price used is the subscription price of \$1.10. Unitholder return and index return may not sum to excess return due to rounding.

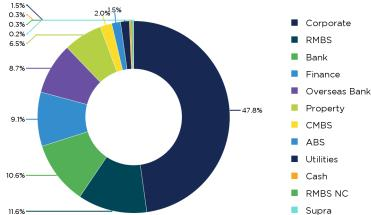
NTA PER UNIT VS ASX UNIT PRICE PERFORMANCE



SENIORITY BREAKDOWN



SECTOR ALLOCATION



Source: Bloomberg and Perpetual Investments. Data is as at 31 May 2020. All figures are unaudited and approximate.

Source: Bloomberg and Perpetual Investments. Data is as at 31 May 2020. All figures are unaudited and approximate.

MARKET COMMENTARY

Global financial markets continued to rebound in May following strong performance in April. Throughout the month major economies began to roll back lock down restrictions which supported market confidence and asset valuations. The Manager believes valuations were supported by improved public health developments and the large monetary and fiscal support deployed in March and April. These factors helped offset a worsening economic outlook. On this front, the US reported a record fall in employment of 20.5 million people. Australian unemployment also rose despite fiscal support in the form of the Commonwealth Government's JobKeeper program.

Domestic credit spreads tightened through May as market confidence improved. Debt from financial institutions outperformed on aggregate with subordinated bank debt and offshore financials tightening the most. Major bank spreads continued to perform, consolidating performance after a strong April. Across other corporates, credit spread movements continued to vary by sector with telecommunications, consumer staples and utilities seeing the most spread tightening.

In May, the Reserve Bank of Australia (RBA) held the overnight cash rate at 0.25%. The yield curve remained stable with short maturities rising slightly. The RBA announced that they will broaden the range of securities eligible for purchase under a repurchase agreement (repo) to include investment grade Australian dollar corporate bonds from non-authorised deposit taking institutions (ADIs). The program is intended to support secondary market liquidity and may support demand for non-bank corporate issues, which have recovered slower than the banks.

The domestic primary issuance market was very active through May with a number of issuers returning after two notably quiet months in March and April. The US primary market remained extremely active, supported by the US Federal Reserve's corporate purchasing programs.

TRUST COMMENTARY

The portfolio's running yield at month end was 4.3%. Income return was predominantly associated with portfolio exposure to non-financial corporates, non-bank financials and residential mortgage backed securities (RMBS). The Trust's running yield has been a valuable offset against the recent credit spread volatility.

The most significant component of the Trust's positive performance was the tightening of credit spreads seen throughout May. Credit spreads tightened on aggregate for the second successive month, continuing the rebound from the turmoil in February and March. Credit spread performance was observed broadly in the market from non-financial corporates, domestic and offshore banks to non-bank financials. However, credit spreads for financial institutions again outperformed non-financial corporates. Subordinated bank debt in particular performed well. Select corporate subsectors and issuers tightened significantly. The Trust's position in a NextDC floating rate note was the most significant single contributor. Next DC is a technology company listed on the ASX and included in the S&P/ ASX200 Index. NextDC develops and operates data centre facilities which enjoyed strong demand for their cloud computing technology. This occurred as social distancing rules were enforced and people were required to work from and spend more time at home.

The portfolio remains defensively positioned and the flexible investment mandate means that the Manager is not constrained to invest in a particular sector. Throughout the month, sector allocation was actively managed with the Manager continuing to increase allocation to non-financial corporates. This follows the Manager's view that credit spreads have remained wider for corporates and therefore there are some attractively priced opportunities in this market to generate returns for the portfolio. At the same time, the Manager has trimmed exposures to domestic banks as their spreads have generally retraced their previous widening, leaving limited relative value opportunities. The Trust participated in the first significant corporate issuance since the COVID-19 outbreak, investing in Woolworths' 10 year \$1 billion fixed rate note. The Manager was of the view that this represented good relative value and liquidity for the portfolio. A number of corporate issuers followed the Woolworths issuance including AirServices Australia, in which the Trust also invested. The Manager also participated in Macquarie's 10-year \$750 million tier 2 deal, which was heavily oversubscribed and provides diversification in the portfolio across financial institutions.

The Manager believes that the closed end structure of the Trust has been beneficial in recent market conditions as the Trust was not forced to liquidate positions at a time when secondary market activity was muted. In addition, the active management of the portfolio has meant the Manager has been able to take up relative value opportunities. In particular, those arising from the widening of spreads in the corporate sector in February and March. The Manager will continue to evaluate opportunities, investing in good quality issues with an attractive running yield.

INVESTMENT STRATEGY

The Trust will hold a diversified and actively managed portfolio of domestic and global credit and fixed income assets. Typical investments will include corporate bonds, floating rate notes, securitised assets and private debt (for example, corporate loans). Exposure to corporate loans may be gained indirectly through the Perpetual Loan Fund. The Trust will typically be invested in 50 to 100 assets. Derivatives may be used as part of the Trust's Investment Strategy.*

TARGET RETURN

The Trust has a target total return of RBA Cash Rate plus 3.25% p.a. (net of fees) through the economic cycle. This is a target only and may not be achieved.

ABOUT THE MANAGER

The Trust is managed by Perpetual Investment Management Limited. The Manager has one of the most experienced, proven and stable credit and fixed income teams in the Australian fixed income market. The Manager and the Responsible Entity are wholly owned subsidiaries of Perpetual Limited.

PORTFOLIO MANAGERS

Michael Korber

Michael has over 37 years' experience, having been involved in credit markets since their development in Australia during the 1990's. Unlike many other fixed income portfolio managers in this market, Michael has a background in lending and banking, understanding credit risk in a fundamental way.

Anne Moal

Anne is an experienced credit markets specialist, having worked for 22 years in credit and fixed income markets in research, origination and trading roles. Anne joined the Credit and Fixed Income Team at Perpetual Investments in 2014. Anne is the portfolio manager of the Perpetual Loan Fund with a focus on higher yielding income opportunities.

PERPETUAL KEY CONTACTS

INVESTOR RELATIONS

Karen Davis P: 02 9229 9114 E: karen.davis@perpetual.com.au

NSW

Nathan Boroughs State Manager, Perpetual Investments P: 0466 775 961 E: nathan.boroughs@perpetual.com.au

VIC/SA/NT/TAS

Daniel Moore State Manager, Perpetual Investments P: 0400 032 819 E: daniel.moore@perpetual.com.au

QLD

Tony Harte State Manager, Perpetual Investments P: 0407 708 109 E: tony.harte@perpetual.com.au

WA

Tim McCallum State Manager, Perpetual Investments P: 0411 209 403 E: tim.mccallum@perpetual.com.au

*For further details on the Trust's Investment Strategy please see the Trust's PDS dated 8 March 2019 at www.perpetualincome.com.au

This monthly report has been prepared by Perpetual Investment Management Limited ABN 18 000 866 535, AFSL 234426 (PIML or Perpetual Investments) and issued by Perpetual Trust Services Limited ABN 48 000 142 049, AFSL 236648 (PTSL). PTSL is the responsible entity and issuer of the Perpetual Credit Income Trust ARSN 626 053 496 (Trust). PTSL has appointed PIML to act as the manager of the Trust. This monthly report is general information only and is not intended to provide you with financial advice or take into account your objectives, financial situation or needs. You should consider, with a financial adviser, whether the information is suitable for your circumstances. To the extent permitted by law, no liability is accepted for any loss or damage as a result of any reliance on this information. Past performance is not indicative of future performance. This information is believed to be accurate at the time of compilation and is provided in good faith. This report may contain information contributed by third parties. PIML and PTSL do not warrant the accuracy or completeness of any information contributed by a third party. Any views expressed in this monthly report are opinions of the author at the time of writing and do no constitute a recommendation to act.

Before making any investment decisions you should consider the Product Disclosure Statement (PDS) for the Trust issued by PTSL and the Trust's other periodic and continuous disclosure announcements lodged with the Australian Securities Exchange (ASX), which are available at www.perpetualincome.com.au or can be obtained by calling 1300 778 468 (within Australia) or +61(2) 9299 9621 (from overseas).

No company in the Perpetual Group (Perpetual Group means Perpetual Limited ABN 86 000 431 827 and its subsidiaries) guarantees the performance of the Trust or the return of an investor's capital. This information does not constitute an offer, invitation, solicitation or recommendation with respect to the purchase or sale of the Trust's units.

This report may contain information obtained from third parties, including ratings from credit ratings agencies such as Standard & Poor's. Reproduction and distribution of third party content in any form is prohibited except with the prior written permission of the related third party. Third party content providers do not guarantee the accuracy, completeness, timeliness or availability of any information, including ratings, and are not responsible for any errors or omissions (negligent or otherwise), regardless of the cause, or for the results obtained from the use of such content. THIRD PARTY CONTENT PROVIDERS GIVE NO EXPRESS OR IMPLIED WARRANTIES, INCLUDING, BUT NOT LIMITED TO, ANY WARRANTIES OF MERCHANTABILITY OR FITNESS FOR A PARTICULAR PURPOSE OR USE. THIRD PARTY CONTENT PROVIDERS SHALL NOT BE LIABLE FOR ANY DIRECT, INDIRECT, INCIDENTAL, EXEMPLARY, COMPENSATORY, PUNITIVE, SPECIAL OR CONSEQUENTIAL DAMAGES, COSTS, EXPENSES, LEGAL FEES, OR LOSSES (INCLUDING LOST INCOME OR PROFITS AND OPPORTUNITY COSTS OR LOSSES CAUSED BY NEGLIGENCE) IN CONNECTION WITH ANY USE OF THEIR CONTENT, INCLUDING RATINGS. Credit ratings are statements of opinions and are not statements of fact or recommendations to purchase, hold or sell securities. They do not address the suitability of securities or the suitability of securities for investment purposes, and should not be relied on as investment advice.

CONTACT DETAILS

Phone: 1300 778 468 within Australia, or +61(2) 9299 9621 outside Australia Email: perpetual@automicgroup.com.au www.perpetualincome.com.au

