Fund Profile - 31 May 2025



# Implemented Fixed Income Portfolio

#### **Fund facts**

APIR code	PER0710AU		
Inception date	9 December 2013		
Asset class	Diversified Fixed Income		
Investment style	Multi manager blend		
Benchmark	Fixed Income Composite Benchmark <sup>#</sup>		
Suggested length of investment	Three years or more		
Unit pricing frequency	Daily		
Distribution frequency	Quarterly		
Legal type	Unit trust		
Product type	Wholesale Managed Investment Scheme		
Status	Open		
Management fee*(%)	0.47%		
Buy/Sell spread	0.24% / 0.00% as at April 2025		
Issuer	Perpetual Investment Management Limited		

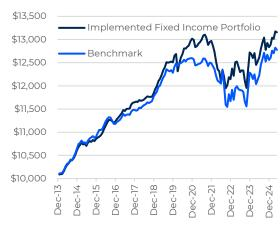
## Investment objective

To provide investors with income through investment in a diversified portfolio of fixed income and floating rate investments (including mortgages). To outperform the stated benchmark over rolling three-year periods.

#### **Benefits**

Provides investors with the potential for maximising income and capital stability, with broad market exposure.

# Growth of \$10,000 since inception (net of fees)



Source: State Street.

<sup>\*</sup>Additional fees and costs generally apply. Please refer to the Product

Disclosure Statement for further details.

<sup>#</sup>The Fixed Income Composite benchmark, prior to 30th June 2022, consisted of 60% Bloomberg AusBond Bank Bill Index, 20% Bloomberg AusBond Composite Index & 20% Bloomberg Barclays Global Aggregate (AUD Hedged); effective from 30th June 22, it changed to 100% Bloomberg Global Aggregate Index (AUD Hedged)

## **Net performance**

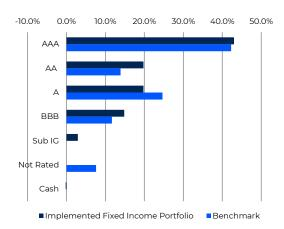
As at May 2025

_ : :						
Returns	1М	3M	1YR	3YR	5YR	S/I*
Total return	-0.1%	0.9%	5.0%	2.2%	0.9%	2.5%
Growth return	-0.1%	0.9%	3.4%	1.6%	-0.9%	0.0%
Distribution return	0.0%	0.0%	1.6%	0.6%	1.7%	2.5%
Benchmark	-0.4%	0.1%	5.3%	1.9%	0.5%	2.2%
Excess Return	0.2%	0.8%	-0.3%	0.4%	0.4%	0.3%

Source: State Street. Past performance is not indicative of future performance. \*Since Inception

## Ratings breakdown

As at 31 March 2025

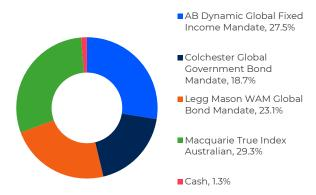


Source: State Street, FactSet.

^Portfolio exposures can be lagged by up to 3 months.

# Portfolio exposure by manager

As at May 2025



Source: State Street, FactSet

### Investment approach

A multi-manager framework is utilised, where specialist investment managers are selected to form a diverse and complementary mix of investment strategies and styles. This can help reduce volatility by avoiding over exposure to a particular specialist investment manager. Derivatives may be used in managing the portfolio.

### **Investment strategy**

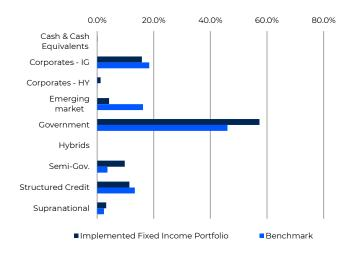
The Implemented Fixed Income Portfolio invests in both Australian and International fixed interest markets, as well as diversified credit markets.

The managers within the Implemented Fixed Income Portfolio will invest across the broad spectrum of available debt instruments diversified by industry, maturity and credit rating (the majority of which will be investment grade as assigned by a recognised global ratings agency). Their portfolios tend to be diversified across hundreds of positions both in physical securities and through the use of derivatives. The diversified nature of their portfolios aims for the delivery of consistent returns above their designated benchmarks and acts to mitigate a large negative portfolio impact from any single position that may underperform from time to time.

The Implemented Fixed Income Portfolio blends a small group of managers that construct well diversified portfolios, who have a long-term and consistent track record, are expected to continue to deliver on this track record, and whose investment styles complement each other well. Consistency and complimentary of return profiles are of critical importance such that we can comfortably blend managers to deliver consistent and stable outperformance above the benchmark.

## **Sector exposures**

As at 31 March 2025

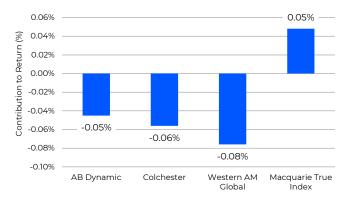


Source: State Street, FactSet.

^Portfolio exposures can be lagged by up to 3 months.

## **Contribution by manager**

As at May 2025



Source: State Street, FactSet

# Manager line-up and approach

As at May 2025

Manager	Approach
AB Dynamic Global Fixed Income Mandate	Global Rates and Sector Rotation, Relative Value.
Colchester Global Government Bond Mandate	Global Rates, Real Return.
Western Asset Management Global Bond Mandate	Global Rates and Sector Rotation, Macro.
Macquarie True Index Australian Fixed Interest	Australian passive core fixed income and True indexing fund.

## More information

1800 631 381 pcresearch@perpetual.com.au perpetual.com.au/managed-accounts

Perpetual Private advice and services are provided by Perpetual Trustee Company Limited (PTCo) ABN 42 000 001 007, AFSL 236643. This information has been prepared by PTCo and Perpetual Investment Management Limited (PIML) ABN 1800 866 535, AFSL 234426 and issued by PTCo. It is general information only and is not intended to provide you with financial advice or take into account your objectives, financial situation or needs. You should consider whether the information is suitable for your circumstances and we recommend that you seek professional advice. The product disclosure statement (PDS) for the fund, issued by PIML, should be considered before deciding whether to acquire, dispose, or hold units in the fund. The PDS and Target Market Determination are available on our website at <a href="https://www.perpetual.com.au">www.perpetual.com.au</a>. Total returns shown for the fund have been calculated using exit prices after taking into account all of Perpetual's ongoing fees and assuming reinvestment of distributions. No allowance has been made for taxation. To the extent permitted by law, no liability is accepted for any loss or damage as a result of any reliance on this information. No company in the Perpetual Group (Perpetual Limited ABN 86 000 431 827 and its subsidiaries) guarantees the performance of any fund or the return of an investor's capital. Past performance is not indicative of future performance. Published in June 2025.

